LAKE COUNTY/CITY AREA PLANNING COUNCIL, CALIFORNIA

FINANCIAL STATEMENTS
TOGETHER WITH
INDEPENDENT AUDITOR'S REPORT
FOR THE YEAR ENDED
JUNE 30, 2018




Annual Financial Report For the Year Ended June 30, 2018

Table of Contents

Page INTRODUCTORY SECTION
List of Officials
FINANCIAL SECTION
Independent Auditor's Report
Basic Financial Statements:
Government-Wide Financial Statements:
Statement of Net Position
Fund Financial Statements:
Governmental Funds: Balance Sheet
Notes to Basic Financial Statements
Required Supplementary Information (Unaudited):
Budgetary Comparison Schedule - Local Transportation.20Budgetary Comparison Schedule - State Transit Assistance.21Budgetary Comparison Schedule - Work Program.22Budgetary Comparison Schedule - Administration.23Budgetary Comparison Schedule - Regional Surface Transportation Program.24Budgetary Comparison Schedule - Service Authority for Freeway Emergencies.25Note to Budgetary Comparison Schedules.26
Combining Nonmajor Fund Financial Statements:
Special Revenue Funds: Combining Balance Sheet
Schedule of Allocations and Expenditures - Local Transportation Fund. 29 Schedule of Allocations and Expenditures - State Transit Assistance Fund. 30
OTHER REPORT AND SCHEDULE
Independent Auditor's Report on Internal Control Over Financial Reporting and on Compliance and Other Matters Based on an Audit of Financial Statements Performed in Accordance with Government Auditing Standards and the Rules and Regulations of the Transportation Development Act
Schedule of Prior Year Findings and Recommendations







LAKE COUNTY/CITY AREA PLANNING COUNCIL List of Officials For the Year Ended June 30, 2018

Board of Directors

Jeff Smith Supervisor, County of Lake
Moke Simon
Stacey Mattina
Kenneth Parlet
Nick Bennett
Russ Cremer
Chuck Leonard Member at Large



FINANCIAL SECTION

- Independent Auditor's Report
- Basic Financial Statements
- Required Supplementary Information
- Combining Nonmajor Fund Financial
 Statements
- Schedule of Allocations and Expenditures



SMITH & NEWELL

CERTIFIED PUBLIC ACCOUNTANTS

INDEPENDENT AUDITOR'S REPORT

To the Board of Directors Lake County/City Area Planning Council Lakeport, California

Report on the Financial Statements

We have audited the accompanying financial statements of the governmental activities, each major fund and the aggregate remaining fund information of Lake County/City Area Planning Council, Lakeport, California (Council), as of and for the year ended June 30, 2018, and the related notes to the financial statements, which collectively comprise the Council's basic financial statements as listed in the table of contents.

Management's Responsibility for the Financial Statements

Management is responsible for the preparation and fair presentation of these financial statements in accordance with accounting principles generally accepted in the United States of America; this includes the design, implementation, and maintenance of internal control relevant to the preparation and fair presentation of financial statements that are free from material misstatement, whether due to fraud or error.

Auditor's Responsibility

Our responsibility is to express opinions on these financial statements based on our audit. We conducted our audit in accordance with auditing standards generally accepted in the United States of America and the standards applicable to financial audits contained in Government Auditing Standards, issued by the Comptroller General of the United States. Those standards require that we plan and perform the audit to obtain reasonable assurance about whether the financial statements are free from material misstatement.

An audit involves performing procedures to obtain audit evidence about the amounts and disclosures in the financial statements. The procedures selected depend on the auditor's judgment, including the assessment of the risks of material misstatement of the financial statements, whether due to fraud or error. In making those risk assessments, the auditor considers internal control relevant to the entity's preparation and fair presentation of the financial statements in order to design audit procedures that are appropriate in the circumstances, but not for the purpose of expressing an opinion on the effectiveness of the entity's internal control. Accordingly, we express no such opinion. An audit also includes evaluating the appropriateness of accounting policies used and the reasonableness of significant accounting estimates made by management, as well as evaluating the overall presentation of the financial statements.

We believe that the audit evidence we have obtained is sufficient and appropriate to provide a basis for our audit opinions.

To the Board of Directors Lake County/City Area Planning Council Lakeport, California

Opinions

In our opinion, the financial statements referred to above present fairly, in all material respects, the respective financial position of the governmental activities, each major fund and the aggregate remaining fund information of the Council as of June 30, 2018, and the respective changes in financial position thereof for the year then ended in accordance with accounting principles generally accepted in the United States of America.

Other Matters

Required Supplementary Information

Accounting principles generally accepted in the United States of America require that the budgetary comparison information as listed in the table of contents be presented to supplement the basic financial statements. Such information, although not a part of the basic financial statements, is required by the Governmental Accounting Standards Board, who considers it to be an essential part of financial reporting for placing the basic financial statements in an appropriate operational, economic, or historical context. We have applied certain limited procedures to the required supplementary information in accordance with auditing standards generally accepted in the United States of America, which consisted of inquiries of management about the methods of preparing the information and comparing the information for consistency with management's responses to our inquiries, the basic financial statements, and other knowledge we obtained during our audit of the basic financial statements. We do not express an opinion or provide any assurance on the information because the limited procedures do not provide us with sufficient evidence to express an opinion or provide any assurance.

Management has omitted the Management's Discussion and Analysis that accounting principles generally accepted in the United States of America require to be presented to supplement the basic financial statements. Such missing information, although not a part of the basic financial statements, is required by the Governmental Accounting Standards Board, who considers it to be an essential part of financial reporting for placing the basic financial statements in an appropriate operational, economic or historical context. Our opinion on the basic financial statements is not affected by this missing information.

Other Information

Our audit was conducted for the purpose of forming opinions on the financial statements that collectively comprise the Council's basic financial statements. The introductory section, combining nonmajor fund financial statements, and Schedules of Allocations and Expenditures are presented for purposes of additional analysis and are not a required part of the basic financial statements.

The combining nonmajor fund financial statements and Schedules of Allocations and Expenditures are the responsibility of management and were derived from and relate directly to the underlying accounting and other records used to prepare the basic financial statements. Such information has been subjected to the auditing procedures applied in the audit of the basic financial statements and certain additional procedures, including comparing and reconciling such information directly to the underlying accounting and other records used to prepare the basic financial statements or to the basic financial statements themselves, and other additional procedures in accordance with auditing standards generally accepted in the United States of America. In our opinion, the combining nonmajor fund financial statements and Schedules of Allocations and Expenditures are fairly stated in all material respects in relation to the basic financial statements as a whole.

To the Board of Directors Lake County/City Area Planning Council Lakeport, California

The introductory section has not been subjected to the auditing procedures applied in the audit of the basic financial statements and, accordingly, we do not express an opinion or provide any assurance on it.

Report on Summarized Comparative Information

The financial statements include summarized prior year comparative information. Such information does not include all of the information required to constitute a presentation in accordance with accounting principles generally accepted in the United States of America. Accordingly, such information should be read in conjunction with the Council's financial statements for the year ended June 30, 2017, from which such partial information was derived.

We have previously audited Council's June 30, 2017 financial statements and our report, dated April 19, 2018, expressed an unmodified opinion on the financial statements. In our opinion, the summarized comparative information presented herein as of and for the year ended June 30, 2017, is consistent, in all material respects, with the audited financial statements from which it has been derived.

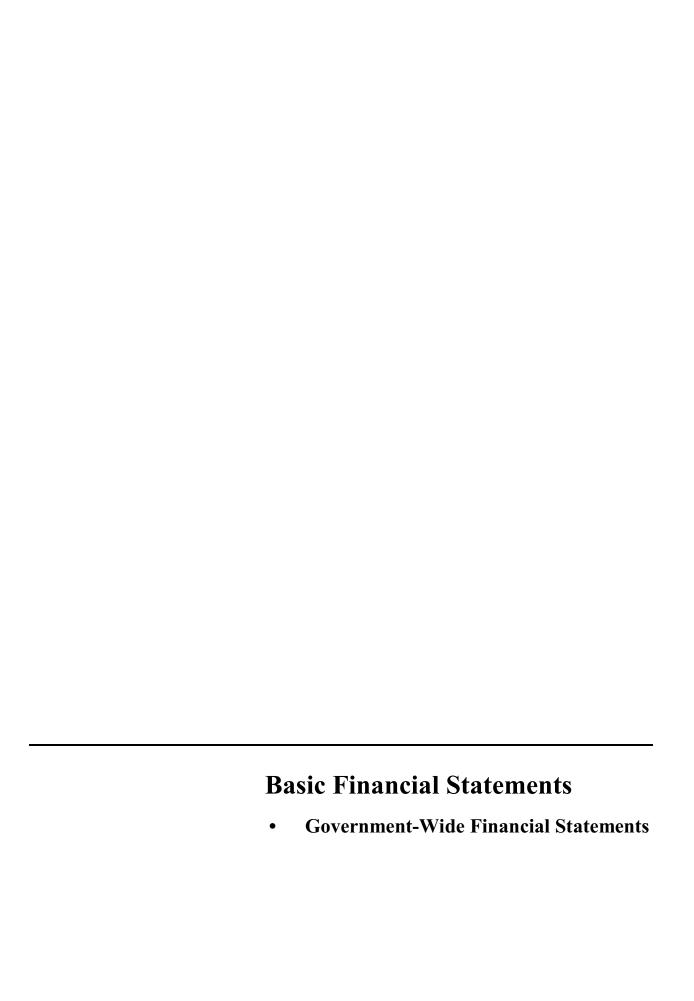
Other Reporting Required by Government Auditing Standards

In accordance with Government Auditing Standards, we have also issued our report dated April 30, 2019, on our consideration of the Council's internal control over financial reporting and on our tests of its compliance with certain provisions of laws, regulations, contracts, and grant agreements and other matters. The purpose of that report is solely to describe the scope of our testing of internal control over financial reporting and compliance and the results of that testing, and not to provide an opinion on the effectiveness of the Council's internal control over financial reporting or on compliance. That report is an integral part of an audit performed in accordance with Government Auditing Standards in considering the Council's internal control over financial reporting and compliance.

Smith & Newell CPAs Yuba City, California

April 30, 2019





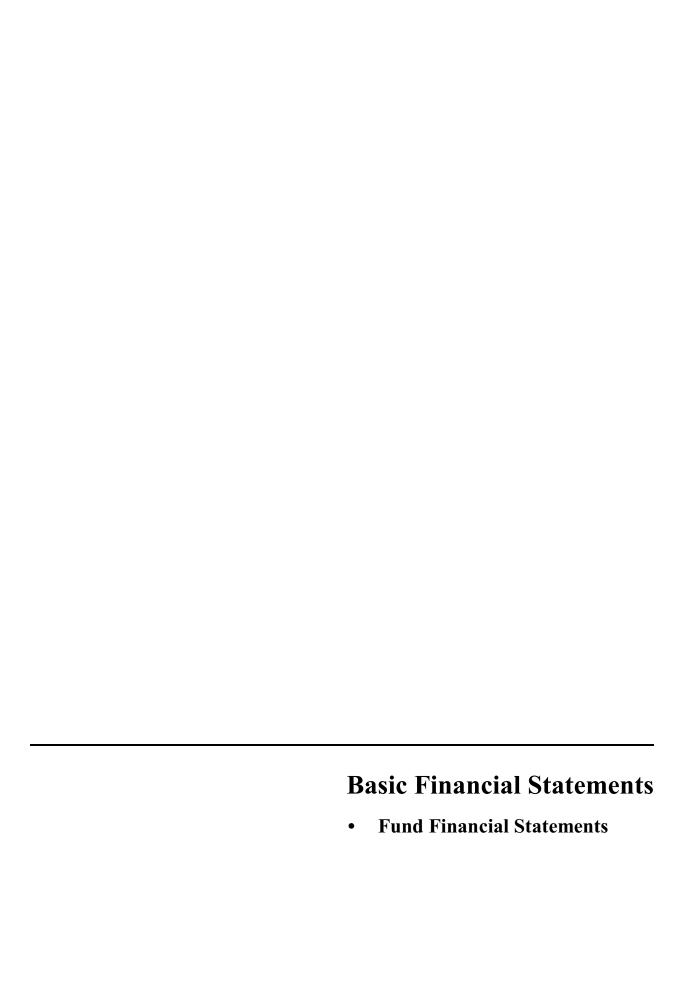


LAKE COUNTY/CITY AREA PLANNING COUNCIL Statement of Net Position June 30, 2018

	Total Governmental Activities
ASSETS	
Cash and investments	\$ 2,091,732
Receivables:	
Intergovernmental	347,600
Sales tax	258,959
Due from Lake Transit Authority	300,000
Total Assets	2,998,291
LIABILITIES	
Accounts payable	99,351
Total Liabilities	99,351
NET POSITION	
Restricted for:	
Unallocated apportionments	61,036
Transportation	2,837,904
Total Net Position	\$ 2,898,940

Statement of Activities For the Year Ended June 30, 2018

Functions/Programs:	Expenses	Charges for Services	Program Revent Operating Grants and Contributions	ues Capital Grants and Contributions	Net (Expense) Revenue and Changes in Net Position Total Governmental Activities			
Governmental activities: Transportation	\$ 3,151,283	\$ -	\$ 3,623,110	\$ -	\$ 471,827			
Total Governmental Activities	3,151,283		3,623,110		471,827			
Total	\$ 3,151,283	\$ -	\$ 3,623,110	\$ -	471,827			
General revenues: Interest and investment earnings								
	Total (General Revenu	ies		23,645			
Change in Net Position								
Net Position - Beginning								
	Net Position -	Ending			\$ 2,898,940			







Balance Sheet Governmental Funds June 30, 2018

(With comparative totals for June 30, 2017)

	Local isportation	State Fransit ssistance	Work Program	Adm	inistration
ASSETS					
Cash and investments	\$ 278,450	\$ 40,195	\$ 133,818	\$	38,367
Receivables:					
Intergovernmental	-	138,126	165,086		-
Sales tax	258,959	-	-		-
Due from Lake Transit Authority	-	-	-		-
Advance to Lake Transit Authority	 300,000	 	 		
Total Assets	\$ 837,409	\$ 178,321	\$ 298,904	\$	38,367
LIABILITIES					
Accounts payable	\$ -	\$ 	\$ 96,696	\$	251
Total Liabilities		-	96,696		251
FUND BALANCES					
Restricted	 837,409	178,321	 202,208		38,116
Total Fund Balances	837,409	178,321	202,208		38,116
Total Liabilities and Fund Balances	\$ 837,409	\$ 178,321	\$ 298,904	\$	38,367

9	Regional Surface nsportation	A	Service uthority Freeway	Go	Other venmental		To	tals	
P	rogram	Em	ergencies		Funds		2018		2017
\$	378,518	\$	877,282	\$	345,102	\$	2,091,732	\$	2,005,113
	-		13,765		30,623		347,600 258,959		257,417 221,600
	-		-		-		-		100,000
							300,000		-
\$	378,518	\$	891,047	\$	375,725	\$	2,998,291	\$	2,584,130
\$	_	\$	2,404	\$	_	\$	99,351	\$	180,662
Ψ		Ψ	2,101	Ψ		Ψ	77,331	Ψ	100,002
			2,404				99,351		180,662
	378,518		888,643		375,725		2,898,940		2,403,468
	378,518		888,643		375,725		2,898,940		2,403,468
\$	378,518	\$	891,047	\$	375,725	\$	2,998,291	\$	2,584,130

Reconciliation of the Governmental Fund Balance Sheet to the Government-Wide Statement of Net Position - Governmental Activities June 30, 2018

Total Fund Balances - Total Governmental Funds	\$ 2,898,940
No adjustments were needed to reconcile the governmental funds balance sheet to the government-wide statement of net position.	
Net Position of Governmental Activities	\$ 2,898,940



Statement of Revenues, Expenditures And Changes in Fund Balances Governmental Funds For the Year Ended June 30, 2018

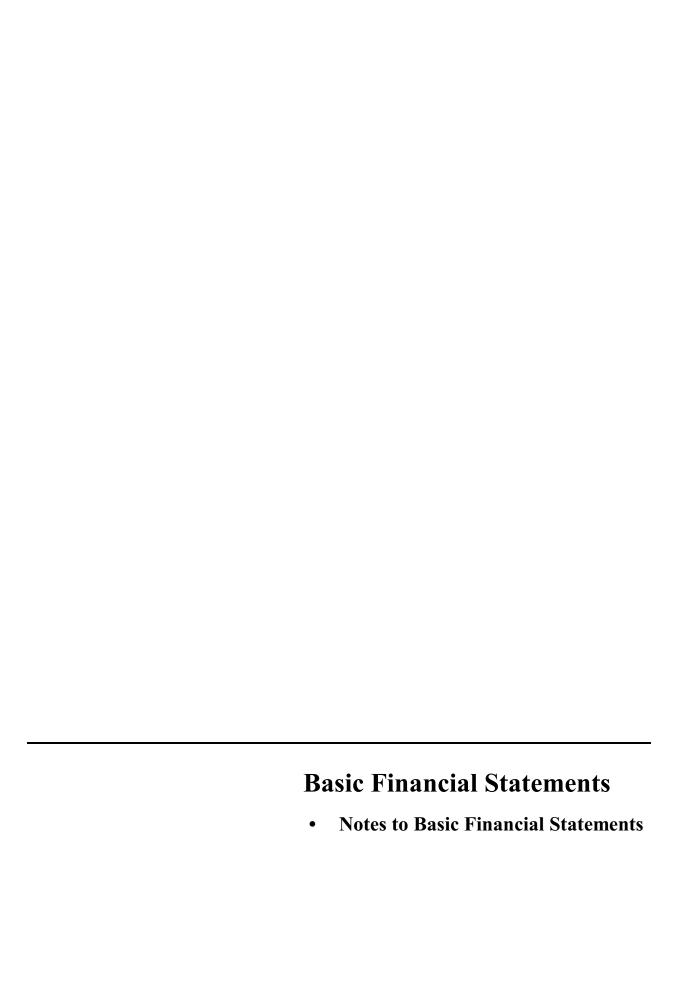
(With comparative totals for June 30, 2017)

	Loc Transpo			State Fransit ssistance		Work rogram	Adm	inistration
REVENUES		,						
Intergovernmental revenues:			_		_		_	
Local Transportation fund	\$ 1,60	04,378	\$	-	\$	-	\$	-
State Transit Assistance fund		-		435,547		70.960		207.641
Local Transportation fund allocation Rural Planning Assistance		-		-		72,862 295,516		297,641
FTA Section 5304		-		-		293,316		-
Planning, Programming, and Monitoring		-		_		76,000		_
State Highway Account - Sustainable Communities		_		_		70,000		_
Regional Surface Transportation Program		_		_		_		_
State of Good Repair		_		_		_		_
Vehicle registration fees		_		-		_		-
Non-emergency medical transportation allocation		-		_		-		_
Use of money		7,632		178				
Total Revenues	1,6	2,010		435,725		471,502		297,641
EXPENDITURES								
Current transportation:								
Planning and administration	42	26,871		-		466,128		294,302
Regional transit services	97	5,582		324,088		-		-
RSTP pass-through		-		-		-		-
Pedestrian and bicycle allocation		22,547						
Total Expenditures	1,42	25,000		324,088		466,128		294,302
Excess of Revenues Over (Under) Expenditures	18	37,010		111,637		5,374		3,339
OTHER FINANCING SOURCES (USES) Transfers in Transfers out		- -		- -		- -		- -
Total Other Financing Sources (Uses)								-
Net Change in Fund Balances	18	37,010		111,637		5,374		3,339
Fund Balances - Beginning	65	50,399		66,684		196,834		34,777
Fund Balances - Ending	\$ 83	37,409	\$	178,321	\$	202,208	\$	38,116

Regional Surface Transportation	Service Authority for Freeway	Other Governmental	То	tals
Program	Emergencies	Funds	2018	2017
\$ -	\$ -	\$ -	\$ 1,604,378	\$ 1,459,535
-	-		435,547	239,213
-	-	78,915	449,418	418,340
-	-	-	295,516	274,554
-	-	-	27,124	-
-	-	-	76,000	68,000
-	-	-	-	29,760
563,490	-	-	563,490	572,104
=	70.760	91,869	91,869	- 00 155
-	79,768	-	79,768	80,155
4.047	0.624	1.054	22 645	77,641
4,947	9,634	1,254	23,645	16,585
568,437	89,402	172,038	3,646,755	3,235,887
_	41,931	97,000	1,326,232	1,171,865
_	-	<i>71</i> ,000	1,299,670	1,312,627
502,834	_	_	502,834	825,211
-	_	_	22,547	22,724
502,834	41,931	97,000	3,151,283	3,332,427
65,603	47,471	75,038	495,472	(96,540)
05,005	47,471	75,036	493,472	(90,340)
<u>-</u>	<u>-</u>	<u>-</u>	<u>-</u>	25,000 (25,000)
65,603	47,471	75,038	495,472	(96,540)
312,915	841,172	300,687	2,403,468	2,500,008
\$ 378,518	\$ 888,643	\$ 375,725	\$ 2,898,940	\$ 2,403,468

Reconciliation of the Statement of Revenues, Expenditures And Changes in Fund Balances of Governmental Funds to the Government-Wide Statement of Activities - Governmental Activities For the Year Ended June 30, 2018

Net Change in Fund Balance - Total Governmental Funds	\$ 495,472
No adjustments were needed to reconcile the net change in fund balance to the change in net position.	
Change in Net Position of Governmental Activities	\$ 495,472





Notes to Basic Financial Statements For the Year Ended June 30, 2018

NOTE 1: SUMMARY OF SIGNIFICANT ACCOUNTING POLICIES

A. Reporting Entity

The Lake County/City Area Planning Council, the regional transportation planning agency for the County of Lake, was established in 1972 pursuant to the Transportation Development Act. The Council is responsible for transportation planning activities as well as administration of the Local Transportation funds, State Transit Assistance fund, Transportation Planning fund, and the Bicycle/Pedestrian funds received from the State.

The Council receives monies and allocates these monies for the planning, management, and operation of public transportation systems within the County of Lake. The Council also has the authority to allocate monies for other transportation related activities including street and road projects.

Generally accepted accounting principles require government financial statements to include the primary government and its component units. Component units of a governmental entity are legally separate entities for which the primary government is considered to be financially accountable and for which the nature and significance of their relationship with the primary government are such that exclusion would cause the combined financial statements to be misleading. The primary government is considered to be financially accountable if it appoints a majority of an organization's governing body and is able to impose its will on that organization or there is a potential for the organization to provide specific financial benefits to or impose specific financial burdens on the primary government.

Component Units

Based on the application of the criteria set forth by the Governmental Accounting Standards Board, management has determined that there are no component units of the Council.

Related Organizations

The County of Lake performs various services for the Council including risk management through the County's risk management program. However, the County is not financially accountable for this organization and therefore the Council is not a component unit under Statement Nos. 14, 39 and 61 of the Governmental Accounting Standards Board.

B. Basis of Presentation

Government-Wide Financial Statements

The statement of net position and statement of activities display information on all the activities of the Council. These statements include only the financial activities of the Council. Eliminations have been made to minimize double counting of internal activities. These statements report the governmental activities of the Council, which are normally supported by taxes and intergovernmental revenues. The Council had no business-type activities at June 30, 2018.

Notes to Basic Financial Statements For the Year Ended June 30, 2018

NOTE 1: SUMMARY OF SIGNIFICANT ACCOUNTING POLICIES (CONTINUED)

B. Basis of Presentation (Continued)

Government-Wide Financial Statements (Continued)

The statement of activities presents a comparison between direct expenses and program revenues for each function of the Council's governmental activities. Direct expenses are those that are specifically associated with a program or function and therefore are clearly identifiable to a particular function. Program revenues include 1) charges paid by the recipients of goods and services offered by the program, 2) operating grants and contributions, and 3) capital grants and contributions. Taxes and other items not properly included among program revenues are presented instead as general revenues.

Fund Financial Statements

Fund financial statements of the Council are organized into funds, each of which is considered to be a separate accounting entity. Each fund is accounted for by providing a separate set of self-balancing accounts that constitute its assets, deferred outflows of resources, liabilities, deferred inflows of resources, fund equity, revenues, and expenditures. The funds of the Council are organized into the governmental category. The emphasis is placed on major funds. Each is displayed in a separate column.

The Council reports the following major governmental funds:

- The Local Transportation fund is a special revenue fund used to account for local transportation activities. Funding comes from transportation fund allocations.
- The State Transit Assistance fund is a special revenue fund used to account for receipt and expenditure of State Transit Assistance funds. Funding comes primarily from state transit assistance fund allocations.
- The Work Program fund is a special revenue fund used to account for monies expended in relation to the overall work program. Funding comes primarily from rural planning assistance, PPM, and other grants.
- The Administration fund is a special revenue fund used to account for monies expended in relation to local transportation fund administration. Funding comes primarily from local transportation fund allocations.
- The Regional Surface Transportation Program fund is a special revenue fund used to account for activity related to RSTP projects. Funding comes primarily from state grants.
- The Service Authority for Freeway Emergencies fund is a special revenue fund used to account for activity related to SAFE funding. Funding comes primarily from vehicle registration fees.

Notes to Basic Financial Statements For the Year Ended June 30, 2018

NOTE 1: SUMMARY OF SIGNIFICANT ACCOUNTING POLICIES (CONTINUED)

C. Basis of Accounting and Measurement Focus

The government-wide financial statements are reported using the economic resources measurement focus and the accrual basis of accounting. Revenues are recorded when earned and expenses are recorded at the time liabilities are incurred, regardless of when the related cash flows take place. Nonexchange transactions, in which the Council gives (or receives) value without directly receiving (or giving) equal value in exchange, include sales tax, grants, entitlements, and donations. Under the accrual basis, revenues from sales tax are recognized when the underlying transactions take place. Revenues from grants, entitlements, and donations are recognized in the fiscal year in which all eligibility requirements have been satisfied.

Governmental funds are reported using the current financial resources measurement focus and the modified accrual basis of accounting. Under this method, revenues are recognized when measurable and available. Sales taxes, interest, and certain state and federal grants are considered susceptible to accrual and are accrued when their receipt occurs within sixty days after the end of the fiscal year. Expenditures are generally recorded when a liability is incurred, as under accrual accounting. However, debt service expenditures as well as expenditures related to claims and judgments are recorded only when payment is due. General capital assets acquisitions are reported as expenditures in the governmental funds. Proceeds of governmental long-term debt and acquisitions under capital leases are reported as other financing sources.

D. Non-Current Governmental Assets/Liabilities

Non-current governmental assets and liabilities, such as capital assets and long-term liabilities, are reported in the governmental activities column in the government-wide statement of net position.

E. Cash and Investments

The Council pools all cash and investments with the County of Lake. The Lake County Treasury is an external investment pool for the Council and the Council is considered an involuntary participant. The Council's share in this pool is displayed in the accompanying financial statements as cash and investments.

Participant's equity in the investment pool is determined by the dollar amount of participants deposits, adjusted for withdrawals and distributed investment income. Investment income is determined on an amortized cost basis. Interest payments, accrued interest, accreted discounts, amortized premiums and realized capital gains and losses, net of administrative fees, are apportioned to pool participants every quarter. This method differs from the fair value method used to value investments in these financial statements as unrealized gains and losses are not apportioned to pool participants.

F. Receivables

Receivables consist mainly of intergovernmental and sales tax revenues. Management believes its receivables are fully collectible and, accordingly, no allowance for doubtful accounts is required.

G. Inventory

Inventories are recorded as expenditures at the time inventory is purchased rather than when consumed. Records are not maintained of inventory and supplies on hand, although these amounts are not considered material.

Notes to Basic Financial Statements For the Year Ended June 30, 2018

NOTE 1: SUMMARY OF SIGNIFICANT ACCOUNTING POLICIES (CONTINUED)

H. Advance to Lake Transit Authority

On May 17, 2018, the Council made an interest-free advance of 2019-20 Local Transportation Funds to Lake Transit Authority in the amount of \$300,000 to cover delays in reimbursable grant funding.

I. Capital Assets

Capital assets would be valued at historical cost, or estimated historical cost if actual historical cost was not available. Contributed capital assets would be recorded at their acquisition value on the date donated. Major outlays for capital assets and improvements would be capitalized as projects are constructed.

Capital assets used in operations would be depreciated or amortized using the straight-line method over its estimated useful life in the government-wide financial statements.

At June 30, 2018, the Council did not have any capital assets.

J. Interfund Transactions

Interfund transactions are reflected as either loans, services provided or used, reimbursements or transfers.

Loans reported as receivables and payables are referred to as either "due to/from other funds" (i.e. the current portion of interfund loans) or "advances to/from other funds" (i.e. the noncurrent portion of interfund loans) as appropriate and are subject to elimination upon consolidation. Advances between funds, as reported in the fund financial statements, are offset by a nonspendable fund balance account in applicable governmental funds to indicate that they are not in spendable forms.

Services provided or used, deemed to be at market or near market rates, are treated as revenues and expenditures or expenses. These services provide information on the net cost of each government function and therefore are not eliminated in the process of preparing the government-wide statement of activities.

Reimbursements occur when the funds responsible for particular expenditures or expenses repay the funds that initially paid for them. Such reimbursements are reflected as expenditures or expenses in the reimbursing fund and reductions to expenditures or expenses in the reimbursed fund.

All other interfund transactions are treated as transfers. Transfers between funds are netted as part of the reconciliation to the government-wide presentation.

K. Unearned Revenue

Under the accrual and modified accrual basis of accounting, revenue may be recognized only when it is earned. When assets are recognized in connection with a transaction before the earnings process is complete, those assets are offset by a corresponding liability for unearned revenue.

L. Compensated Absences and Other Postemployment Benefits

The Council does not currently have any employees. Therefore, there is no liability for compensated absences or other postemployment benefits.

Notes to Basic Financial Statements For the Year Ended June 30, 2018

NOTE 1: SUMMARY OF SIGNIFICANT ACCOUNTING POLICIES (CONTINUED)

M. Management Contract

The Council pays an administration fee to Davey-Bates Consulting for all administration and management of the Council. The total amount paid for administration and management for the year ended June 30, 2018 was \$266,626 and was included in expenditures in the major Administration fund.

N. Deferred Outflows/Inflows of Resources

In addition to assets, the statement of financial position will sometimes report a separate section for deferred outflows of resources. This separate financial statement element, deferred outflows of resources, represents a consumption of net position that applies to a future period and so will not be recognized as an outflow of resources (expense/expenditure) until then. At June 30, 2018, the Council did not have any deferred outflows of resources.

In addition to liabilities, the statement of financial position will sometimes report a separate section for deferred inflows of resources. This separate financial statement element, deferred inflows of resources, represents an acquisition of net position that applies to a future period and so will not be recognized as an inflow of resources (revenue) until that time. At June 30, 2018, the Council did not have any deferred inflows of resources.

O. Estimates

The preparation of basic financial statements in conformity with accounting principles generally accepted in the United States of America requires management to make estimates and assumptions that affect certain reported amounts and disclosures. Accordingly, actual results could differ from those estimates

P. Implementation of Governmental Accounting Standards Board Statements (GASB)

The following Governmental Accounting Standards Board (GASB) Statements have been implemented, if applicable, in the current financial statements.

Statement No. 75, Accounting and Financial Reporting for Postemployment Benefit Plans Other Than Pension Plans. This statement improves accounting and financial reporting by state and local governments for postemployment benefits other than pensions (OPEB). This statement also improves information provided by state and local governmental employers about financial support for OPEB that is provided by other entities.

Statement No. 81, Irrevocable Split-Interest Agreements. This statement improves accounting and financial reporting for irrevocable split-interest agreements by providing recognition and measurement guidance for situations in which a government is a beneficiary of the agreement.

Statement No. 85, Omnibus 2017. This statement addresses practice issues that have been identified during implementation and application of certain GASB Statements including issues related to blending component units, goodwill, fair value measurement and application, and postemployment benefits.

Notes to Basic Financial Statements For the Year Ended June 30, 2018

NOTE 1: SUMMARY OF SIGNIFICANT ACCOUNTING POLICIES (CONTINUED)

P. Implementation of Governmental Accounting Standards Board Statements (GASB) (Continued)

Statement No. 86, Certain Debt Extinguishment Issues. This statement improves consistency in accounting and financial reporting for in-substance defeasance of debt by providing guidance for transactions in which cash and other monetary assets acquired with only existing resources - resources other than the proceeds of refunding debt - are placed in an irrevocable trust for the sole purpose of extinguishing debt.

NOTE 2: CASH AND INVESTMENTS

A. Financial Statement Presentation

As of June 30, 2018, the Council's cash and investments consisted of the following:

Investments:

Lake County Treasurer's Pool

Total Investments

2,091,732

\$ 2,091,732

B. Investments

The Council does not have a formal investment policy. At June 30, 2018, all investments of the Council were in the County of Lake investment pool. Under the provisions of the County's investment policy and the California Government Code, the County may invest or deposit in the following:

Banker's Acceptances

Commercial Paper

State of California Local Agency Investment Fund (LAIF)

Mutual Funds

Medium Term Corporate Notes

Negotiable Certificates of Deposit

Repurchase Agreements

Securities of the Federal Government or its Agencies

State of California Obligations

Local Agency Bonds

Treasury Obligations

Obligations of California Local Agencies

Fair Value of Investments - The Council measures and records its investments using fair value measurement guidelines established by generally accepted accounting principles. These guidelines recognize a three-tiered fair value hierarchy as follows:

Level 1: Quoted prices for identical investments in active markets;

Level 2: Observable inputs other than quoted market prices; and,

Level 3: Unobservable inputs.

The Council's position in external investment pools is in its self regarded as a type of investment and looking through to the underlying investments of the pool is not appropriate. Therefore, the Council's investment in external investment pools is not recognized in the three-tiered fair value hierarchy described above.

Notes to Basic Financial Statements For the Year Ended June 30, 2018

NOTE 2: CASH AND INVESTMENTS (CONTINUED)

B. Investments (Continued)

At June 30, 2018, the Council had the following recurring fair value measurements.

]	Fair Valu	ie Measi	irements	Using
Investment Type		air lue	Le	vel 1	Lev	el 2	Level 3
Investments by Fair Value Level							
None	\$	<u>-</u>	\$		\$	<u>-</u> \$	<u>-</u>
Total Investments Measured at Fair Value		-	\$		\$	<u>-</u> <u>\$</u>	
Investments in External Investment Pool							
Lake County Treasurer's Pool	2,0	91,732					
Total Investments	\$ 2,0	91,732					

Interest Rate Risk - Interest rate risk is the risk of loss due to the fair value of an investment falling due to interest rates rising. Generally, the longer the maturity of an investment the greater the sensitivity of its fair value to changes in market interest rates. To limit exposure to fair value losses from increases in interest rates, the County limits investment maturities to a term appropriate to the need for funds so as to permit the County to meet all projected obligations.

Credit Risk - Credit risk is the risk that an issuer of an investment will not fulfill its obligation to the holder of the investment. This is measured by the assignment of a rating by a nationally recognized statistical rating organization. The County's investment policy sets specific parameters by type of investment to be met at the time of purchase. As of June 30, 2018, the Council's investments were all pooled with the County of Lake investment pool which is not rated by a nationally recognized statistical rating organization.

Custodial Credit Risk - Custodial credit risk for investments is the risk that, in the event of the failure of a depository financial institution, the Council will not be able to recover its deposits or collateral securities that are in the possession of an outside party. Custodial credit risk does not apply to a local government's indirect investments in securities through the use of mutual funds or government investment pools.

Concentration of Credit Risk - Concentration of credit risk is the risk of loss attributed to the magnitude of the Council's investment in a single issuer of securities. When investments are concentrated in one issuer, this concentration presents a heightened risk of potential loss. State law and the investment policy of the County contain limitations on the amount that can be invested in any one issuer. All investments of the Council were in the County investment pool which contains a diversification of investments.

Notes to Basic Financial Statements For the Year Ended June 30, 2018

NOTE 2: CASH AND INVESTMENTS (CONTINUED)

C. Investments in External Pool

Lake County Pooled Investment Fund - The Lake County Pooled Investment Fund is a pooled investment fund program governed by the County which monitors and reviews the management of public funds maintained in the investment pool in accordance with the County investment policy and the California Government Code. The Board of Supervisors review and approve the investment policy annually. The County Treasurer prepares and submits a comprehensive investment report to the Board of Supervisors every month. The report covers the type of investments in the pool, maturity dates, par value, actual cost and fair value. Investments in the Lake County Pooled Investment fund are regarded as highly liquid as deposits and withdrawals can be made at any time without penalty. The Pool does not impose a maximum investment limit. Required disclosure information regarding categorization of investments and other deposit and investment risk disclosures can be found in the County's financial statements. The County of Lake's financial statements may be obtained by contacting the County of Lake Auditor-Controller's office at 255 North Forbes Street, Lakeport, CA 95453.

NOTE 3: NET POSITION

The government-wide financial statements utilize a net position presentation. Net position is categorized as net investment in capital assets, restricted and unrestricted.

- Net investment in capital assets consists of capital assets including restricted capital assets, net
 of accumulated depreciation and reduced by the outstanding balances of any bonds, mortgages, notes
 or other borrowings that are attributable to the acquisition, construction or improvement of those
 assets.
- **Restricted net position** consists of net position with constraints placed on the use either by (1) external groups such as creditors, grantors, contributors or laws or regulations of other governments; or (2) law through constitutional provisions or enabling legislation.
- **Unrestricted net position** all other net position that does not meet the definition of "restricted" or "net investment in capital assets".

Net Position Flow Assumption

When a government funds outlays for a particular purpose from both restricted and unrestricted resources, a flow assumption must be made about the order in which the resources are considered to be applied. When both restricted and unrestricted net position are available, it is considered that restricted resources are used first, followed by the unrestricted resources.

Notes to Basic Financial Statements For the Year Ended June 30, 2018

NOTE 4: FUND BALANCES

As prescribed by GASB Statement No. 54, governmental funds report fund balance in classifications based primarily on the extent to which the Council is bound to honor constraints on the specific purposes for which amounts in the funds can be spent. As of June 30, 2018, fund balance for governmental funds is made up of the following:

- Nonspendable fund balance amounts that cannot be spent because they are either (a) not in spendable form, or (b) legally or contractually required to be maintained intact. The "not in spendable form" criterion includes items that are not expected to be converted to cash, for example: inventories and prepaid amounts.
- **Restricted fund balance** amounts with constraints placed on their use that are either (a) externally imposed by creditors, grantors, contributors, or laws or regulations of other governments; or (b) imposed by law through constitutional provisions or enabling legislation.
- **Committed fund balance** amounts that can only be used for the specific purposes determined by formal action of the Council's highest level of decision-making authority. The Board of Directors is the highest level of decision making authority for the Council that can, by adoption of an ordinance commit fund balance. Once adopted, the limitation imposed remains in place until a similar action is taken to remove or revise the limitation. The underlying action that imposed the limitation needs to occur no later than the close of the reporting period.
- **Assigned fund balance** amounts that are constrained by the Council's intent to be used for specific purposes. The intent can be established at either the highest level of decision-making, or by a body or an official designated for that purpose.
- **Unassigned fund balance** is used only if expenditures incurred for specific purposes exceed the amounts restricted, committed, or assigned to those purposes.

The fund balances for all major and nonmajor governmental funds as of June 30, 2018, were distributed as follows:

					Regional	Service	Other	
		State			Surface	Authority for	Govern-	
	Local	Transit	Work		Transportation	Freeway	mental	
	Transportation	Assistance	Program	Administration	Program	Emergencies	Funds	Total
Restricted for:								
Unallocated								
Apportionments	\$ 38,239	\$ 22,797	\$ -	\$ -	- \$	\$ -	\$ -	\$ 61,036
Transportation	799,170	155,524	202,208	38,116	378,518	888,643	375,725	2,837,904
Total	<u>\$ 837,409</u>	<u>\$ 178,321</u>	\$ 202,208	\$ 38,116	\$ 378,518	\$ 888,643	\$ 375,725	\$2,898,940

Fund Balance Flow Assumption

When a government funds outlays for a particular purpose from both restricted and unrestricted resources (the total of committed, assigned, and unassigned fund balance), a flow assumption must be made about the order in which the resources are considered to be applied. When both restricted and unrestricted fund balance are available, it is considered that restricted fund balance is depleted before using any of the components of unrestricted fund balance. Further, when the components of unrestricted fund balance can be used for the same purpose, committed fund balance is depleted first, followed by assigned fund balance. Unassigned fund balance is applied last.

Notes to Basic Financial Statements For the Year Ended June 30, 2018

NOTE 4: FUND BALANCES (CONTINUED)

Fund Balance Policy

The Board of Directors has adopted a formal fund balance or minimum fund balance policy by passage of an ordinance.

NOTE 5: RISK MANAGEMENT

The Council is exposed to various risks of loss related to torts; theft of, damage to, and destruction of assets; errors and omissions; injuries to employees; and natural disasters. The Council is covered under the County of Lake's risk management programs.


NOTE 6: RELATED PARTY TRANSACTIONS

The County of Lake provides accounting and risk management services for the Council. Related party expenditures incurred for the fiscal year ended June 30, 2018 were \$6,000.

NOTE 7: OTHER INFORMATION

A. Subsequent Events

Management has evaluated events subsequent to June 30, 2018 through April 30, 2019, the date on which the financial statements were available for issuance. Management has determined no subsequent events requiring disclosure have occurred.





Required Supplementary Information Budgetary Comparison Schedule Local Transportation - Major Special Revenue Fund For the Year Ended June 30, 2018

	Original Budget	Final Budget	Actual Amounts (Budgetary Basis)	Variance with Final Budget Positive (Negative)
REVENUES				
Local Transportation fund	\$ 1,564,204	\$ 1,810,401	\$ 1,604,378	\$ (206,023)
Use of money			7,632	7,632
Total Revenues	1,564,204	1,810,401	1,612,010	(198,391)
EXPENDITURES				
Current transportation:				
Planning and administration	566,075	812,272	426,871	385,401
Regional transit services	975,582	975,582	975,582	=
Pedestrian and bicycle allocation	22,547	22,547	22,547	
Total Expenditures	1,564,204	1,810,401	1,425,000	385,401
Net Change in Fund Balances	-	-	187,010	187,010
Fund Balances - Beginning	650,399	650,399	650,399	
Fund Balances - Ending	\$ 650,399	\$ 650,399	\$ 837,409	\$ 187,010

Required Supplementary Information Budgetary Comparison Schedule State Transit Assistance - Major Special Revenue Fund For the Year Ended June 30, 2018

	Original Budget	Final Budget	A	Actual amounts udgetary Basis)	Fin:	ance with al Budget Positive egative)
REVENUES	* * * * * * * *	400.000				
State Transit Assistance fund	\$ 261,197	\$ 408,379	\$	435,547	\$	27,168
Use of money	 	 		178		178
Total Revenues	 261,197	 408,379		435,725		27,346
EXPENDITURES Current transportation:						
Regional transit services	261,197	408,379		324,088		84,291
Regional transit services	 201,177	 400,377		324,000		04,271
Total Expenditures	261,197	 408,379		324,088		84,291
Net Change in Fund Balances	-	-		111,637		111,637
Fund Balances - Beginning	 66,684	 66,684		66,684		
Fund Balances - Ending	\$ 66,684	\$ 66,684	\$	178,321	\$	111,637

Required Supplementary Information Budgetary Comparison Schedule Work Program - Major Special Revenue Fund For the Year Ended June 30, 2018

	Original Budget	Final Budget	A (Bu	Actual mounts udgetary Basis)	Variance with Final Budget Positive (Negative)		
REVENUES	 	 				<u> </u>	
Intergovernmental revenues:							
Local Transportation fund allocation	\$ 80,996	\$ 105,519	\$	72,862	\$	(32,657)	
Rural Planning Assistance	294,000	332,437		295,516		(36,921)	
FTA Section 5304	278,424	278,424		27,124		(251,300)	
Planning, Programming, and Monitoring	 76,000	 145,077		76,000		(69,077)	
Total Revenues	 729,420	 861,457		471,502		(389,955)	
EXPENDITURES							
Current transportation:							
Overall Work Program:							
600 - Regional planning and intergovernmental							
coordination	104,000	122,716		113,219		9,497	
601 - TDA activities and coordination	34,000	38,000		35,855		2,145	
602 - Transit planning and performance monitoring	22,500	31,779		31,525		254	
603 - Transit Asset Management Plan	34,000	18,000		3,689		14,311	
604 - Lake County project reserve funds	-	-		-		-	
605 - Federal and state grant preparation, monitoring							
and assistance	41,496	48,196		46,954		1,242	
606 - Speed zone studies - Clearlake	12,500	12,969		10,640		2,329	
607 - Special studies	25,000	36,850		34,991		1,859	
608 - Planning, programming & monitoring	35,000	35,687		33,367		2,320	
609 - Lake Transit hub location plan	-	-		-		-	
610 - Non-motorized transporation	10,000	10,442		10,442		-	
611 - Pavement management program inventory							
update	105,000	105,000		81,580		23,420	
612 - Technology support services	2,500	3,000		1,070		1,930	
613 - Transportation information outreach	2,500	3,000		2,000		1,000	
614 - Countywide sign inventory project	-	81,464		1,000		80,464	
615 - Regional transportation plan	15,000	24,313		24,313		-	
616 - Training	2,500	5,103		2,500		2,603	
617 - Lake Transit ADA plan	5,000	5,000		-		5,000	
618 - LTA bus passenger facilities plan	130,000	130,500		6,656		123,844	
619 - Lake County pedestrian facility needs							
inventory and EFS	 184,498	 185,192		26,327		158,865	
Total Expenditures	 765,494	 897,211		466,128		431,083	
Net Change in Fund Balances	(36,074)	(35,754)		5,374		41,128	
Fund Balances - Beginning	 196,834	 196,834		196,834			
Fund Balances - Ending	\$ 160,760	\$ 161,080	\$	202,208	\$	41,128	

Required Supplementary Information Budgetary Comparison Schedule Administration - Major Special Revenue Fund For the Year Ended June 30, 2018

		Original Budget	1	Final Budget	A (B	Actual amounts udgetary Basis)	Fin:	iance with al Budget Positive egative)
REVENUES	¢.	207.641	ď	222 449	¢.	207.641	ď	(24.907)
Local Transportation fund allocation	\$	297,641	\$	332,448	\$	297,641	\$	(34,807)
Total Revenues		297,641		332,448		297,641		(34,807)
EXPENDITURES Current transportation:								
Current transportation: Planning and administration		297,641		297,641		294,302		3,339
Total Expenditures		297,641		297,641		294,302		3,339
Net Change in Fund Balances		-		34,807		3,339		(31,468)
Fund Balances - Beginning		34,777		34,777		34,777		
Fund Balances - Ending	\$	34,777	\$	69,584	\$	38,116	\$	(31,468)

Required Supplementary Information Budgetary Comparison Schedule Regional Surface Transportation Program - Major Special Revenue Fund For the Year Ended June 30, 2018

		Original Budget		Final Budget	A	Actual Amounts Sudgetary Basis)	Fir	riance with nal Budget Positive Negative)
REVENUES Other State grants	\$	808,363	\$	1,121,278	\$	563,490	\$	(557,788)
Use of money	Ф		φ	1,121,278	Ф	4,947		4,947
Total Revenues		808,363		1,121,278		568,437		(552,841)
EXPENDITURES Current transportation								
Current transportation: RSTP pass-through		808,363		1,121,278		502,834		618,444
Total Expenditures		808,363		1,121,278		502,834		618,444
Net Change in Fund Balances		-		-		65,603		65,603
Fund Balances - Beginning		312,915		312,915		312,915		
Fund Balances - Ending	\$	312,915	\$	312,915	\$	378,518	\$	65,603

Required Supplementary Information Budgetary Comparison Schedule Service Authority for Freeway Emergencies - Major Special Revenue Fund For the Year Ended June 30, 2018

DEVENIEG		Priginal Budget	1	Final Budget	A (B	Actual mounts udgetary Basis)	Fina P	ance with al Budget ositive egative)
REVENUES Valida registration food	\$	79,000	\$	79,000	\$	79,768	\$	768
Vehicle registration fees Use of money	Ф	79,000	Ф	79,000	Ф	9,634	Ф	9,634
Ose of money						9,034		7,034
Total Revenues		79,000		79,000		89,402		10,402
		<u> </u>						
EXPENDITURES								
Current transportation:								
Planning and administration		78,600		78,600		41,931		36,669
T-4-1 F 1'4		70.600		70.600		41.021		26.660
Total Expenditures		78,600		78,600		41,931		36,669
Net Change in Fund Balances		400		400		47,471		47,071
Tive change in I am Dumieus		.00		.00		.,,.,.		.,,0,1
Fund Balances - Beginning		841,172		841,172		841,172		
Fund Balances - Ending	\$	841,572	\$	841,572	\$	888,643	\$	47,071
-								

Required Supplementary Information Note to Budgetary Comparison Schedules For the Year Ended June 30, 2018

NOTE 1: BUDGETARY BASIS OF ACCOUNTING

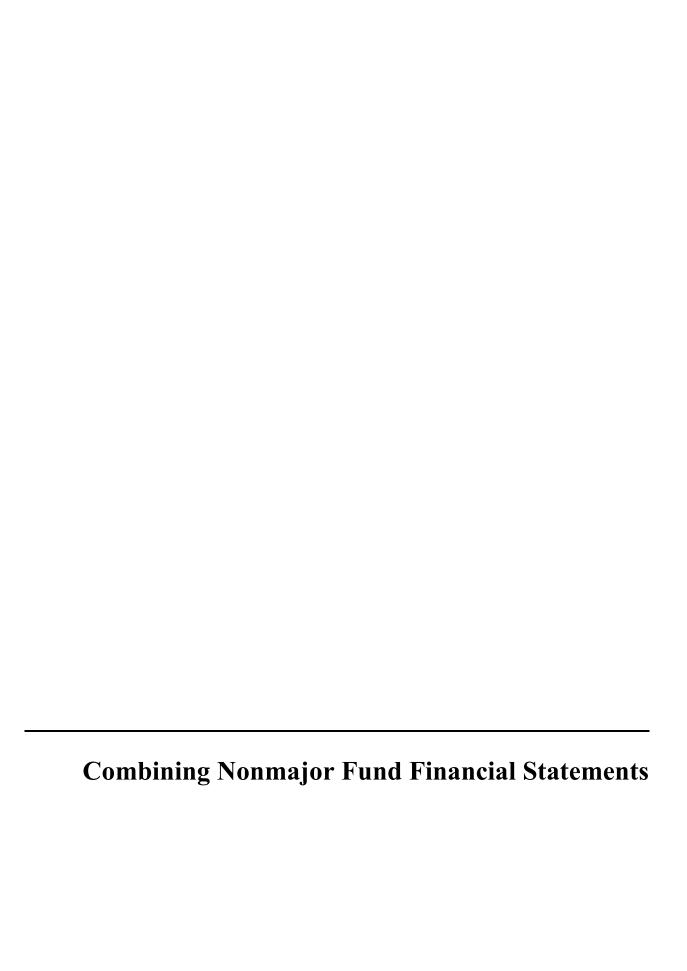
Formal budgetary integration is employed as a management control device during the year. The Council presents a comparison of annual budgets to actual results for all special revenue funds. Budgets are adopted on a basis consistent with accounting principles generally accepted in the United States of America (GAAP).

The Council follows these procedures annually in establishing the budgetary data reflected in the financial statements:

- (1) The Executive Director submits to the Board of Directors a recommended draft budget for the fiscal year commencing the following July 1. The budget includes recommended expenditures and the means of financing them.
- (2) The Board of Directors reviews the recommended budget at regularly scheduled meetings, which are open to the public. The Board also conducts a public hearing on the recommended budget to obtain comments from interested persons.
- (3) Prior to July 1, the budget is adopted through the passage of a resolution.
- (4) The Board of Directors may amend the budget by motion during the fiscal year.

The Council does not use encumbrance accounting under which purchase orders, contracts, and other commitments for the expenditure of monies are recorded in order to reserve that portion of the applicable appropriation.









Combining Balance Sheet Nonmajor Governmental Funds Special Revenue Funds June 30, 2018

		Local asportation a Reserve	Pl	anning		sportation ancement Act	Tran	nsolidated nsportation services
ASSETS	Φ.	121.770	ф.		Φ.		Φ.	1.15.100
Cash and investments Receivables:	\$	131,558	\$	1	\$	6,869	\$	145,428
Intergovernmental								
Total Assets	\$	131,558	\$	1	\$	6,869	\$	145,428
LIABILITIES	_		_		_		_	
Accounts payable	\$		\$		\$		\$	
Total Liabilities								-
FUND BALANCES								
Restricted		131,558		1		6,869		145,428
Total Fund Balances		131,558	-	1	-	6,869		145,428
Total Liabilities and Fund Balances	\$	131,558	\$	1	\$	6,869	\$	145,428

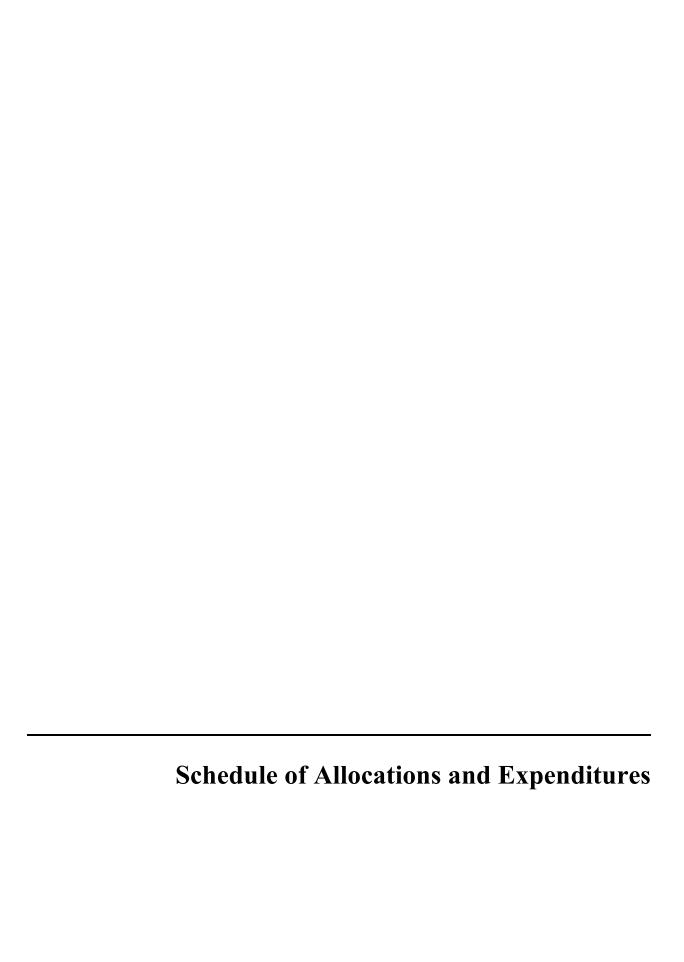
State of Good Repair		Totals
\$ 61,246	\$	345,102
30,623		30,623
\$ 91,869	\$	375,725
\$ -	_ \$_	-
=	_	-
91,869		375,725
91,869		375,725
\$ 91,869	\$	375,725

Combining Statement of Revenues, Expenditures And Changes in Fund Balances Nonmajor Governmental Funds Special Revenue Funds For the Year Ended June 30, 2018

	Tran	Local sportation Reserve	Planni	ng	Enha	portation incement Act	Tran	solidated sportation ervices
REVENUES					-			
Intergovernmental revenues:	¢.	22.547	ф		Ф		Ф	56.260
Local Transportation fund allocation State of Good Repair	\$	22,547	\$	-	\$	-	\$	56,368
Use of money		<u> </u>				78	-	1,176
Total Revenues		22,547				78		57,544
EXPENDITURES								
Current transportation: Planning and administration								97,000
Total Expenditures								97,000
Net Change in Fund Balances		22,547		-		78		(39,456)
Fund Balances - Beginning		109,011		1_		6,791		184,884
Fund Balances - Ending	\$	131,558	\$	1	\$	6,869	\$	145,428

State of Good Repair	<u>. </u>	Totals
\$ -	- \$	78,915
91,869)	91,869
-		1,254
91,869	<u> </u>	172,038
-		97,000
		97,000
91,869)	75,038
-		300,687
\$ 91,869	\$	375,725







Schedule of Allocations and Expenditures Local Transportation Fund For the Year Ended June 30, 2018

	Beginning Allocations as Adjusted		Allocated		Expended		Rescinded		Ending Allocations as Adjusted	
Lake County/City Area Planning Council								<u>.</u>		
99400(c)	\$	14,173	\$	72,862	\$	(72,862)	\$	-	\$	14,173
99233.1		-		297,641		(297,641)		-		-
99233.3		6,930		22,547		(22,547)		-		6,930
99233.7				56,368		(56,368)		-		
Total Lake County/City Area Planning Council		21,103		449,418		(449,418)		-		21,103
Lake Transit Authority 99260(a)		6,293		975,582		(975,582)				6,293
99262		10,843		-		-		<u>-</u>		10,843
Total Lake Transit Authority		17,136		975,582		(975,582)				17,136
Totals	\$	38,239	\$	1,425,000	\$	(1,425,000)	\$		\$	38,239

Schedule of Allocations and Expenditures State Transit Assistance Fund For the Year Ended June 30, 2018

	All	ginning ocations Adjusted	Allocated		Expended		Rescinded		Ending Allocations as Adjusted	
Lake County/City Area Planning Council 99313.3	\$	85,688	\$	261,197	\$	(324,088)	\$		\$	22,797
Total Lake County/City Area Planning Council	\$	85,688	\$	261,197	\$	(324,088)	\$		\$	22,797

OTHER REPORT AND SCHEDULE **Other Report Schedule of Prior Year Findings and Recommendations**



SMITH & NEWELL

CERTIFIED PUBLIC ACCOUNTANTS

INDEPENDENT AUDITOR'S REPORT ON INTERNAL CONTROL OVER FINANCIAL REPORTING AND ON COMPLIANCE AND OTHER MATTERS BASED ON AN AUDIT OF FINANCIAL STATEMENTS PERFORMED IN ACCORDANCE WITH GOVERNMENT AUDITING STANDARDS AND THE RULES AND REGULATIONS OF THE TRANSPORTATION DEVELOPMENT ACT

To the Board of Directors Lake County/City Area Planning Council Lakeport, California

We have audited, in accordance with the auditing standards generally accepted in the United States of America and the standards applicable to financial audits contained in Government Auditing Standards issued by the Comptroller General of the United States and the applicable fiscal audit requirements of the Transportation Development Act including Public Utilities Code Section 99245 and the California Code of Regulations Title 21, Section 6662, the financial statements of the governmental activities, each major fund and the aggregate remaining fund information of the Lake County/City Area Planning Council (Council), as of and for the year ended June 30, 2018, and the related notes to the financial statements, which collectively comprise the Council's basic financial statements and have issued our report thereon dated April 30, 2019.

Internal Control Over Financial Reporting

In planning and performing our audit of the financial statements, we considered the Council's internal control over financial reporting (internal control) to determine the audit procedures that are appropriate in the circumstances for the purpose of expressing our opinions on the financial statements, but not for the purpose of expressing an opinion on the effectiveness of the Council's internal control. Accordingly, we do not express an opinion on the effectiveness of the Council's internal control.

A deficiency in internal control exists when the design or operation of a control does not allow management or employees, in the normal course of performing their assigned functions, to prevent, or detect and correct, misstatements on a timely basis. A material weakness is a deficiency, or a combination of deficiencies, in internal control such that there is a reasonable possibility that a material misstatement of the entity's financial statements will not be prevented, or detected and corrected on a timely basis. A significant deficiency is a deficiency, or a combination of deficiencies, in internal control that is less severe than a material weakness, yet important enough to merit attention by those charged with governance.

Our consideration of internal control was for the limited purpose described in the first paragraph of this section and was not designed to identify all deficiencies in internal control that might be material weaknesses or significant deficiencies. Given these limitations, during our audit we did not identify any deficiencies in internal control that we consider to be material weaknesses. However, material weaknesses may exist that have not been identified.

To the Board of Directors Lake County/City Area Planning Council Lakeport, California

Compliance and Other Matters

As part of obtaining reasonable assurance about whether the Council's financial statements are free from material misstatement, we performed tests of its compliance with certain provisions of laws, regulations, contracts, and grant agreements, noncompliance with which could have a direct and material effect on the determination of financial statement amounts. However, providing an opinion on compliance with those provisions was not an objective of our audit, and accordingly, we do not express such an opinion. The results of our tests disclosed no instances of noncompliance or other matters that are required to be reported under Government Auditing Standards.

Additionally, we performed tests to determine that allocations made and expenditures paid by the Council were made in accordance with the allocation instructions and resolutions of the Council and in conformance with the California Transportation Development Act. Specifically, we performed each of the specific tasks identified in the California Code of Regulations Title 21, Section 6666 that are applicable to the Council and tests to determine that certain state funds were received and expended in accordance with applicable bond act and state accounting requirements. However, our objective was not to provide an opinion on overall compliance with such provisions. Accordingly, we do not express such an opinion. The results of our tests disclosed no instances of noncompliance that are required to be reported.

Purpose of this Report

The purpose of this report is solely to describe the scope of our testing of internal control and compliance and the results of that testing, and not to provide an opinion on the effectiveness of the entity's internal control or on compliance. This report is an integral part of an audit performed in accordance with Government Auditing Standards in considering the entity's internal control and compliance. Accordingly, this communication is not suitable for any other purpose.

Smith & Newell CPAs

Yuko City Collifornia

Yuba City, California

April 30, 2019

LAKE COUNTY/CITY AREA PLANNING COUNCIL Schedule of Prior Year Findings and Recommendations For the Year Ended June 30, 2018

Audit Reference	Status of Prior Year Audit Recommendation
2017-001	Budget
	Recommendation
	We recommend that the Council control and monitor expenditures so that they do not exceed the approved budget. If budget revisions are required, we recommend that the Council take appropriate action to amend the budget.
	Status
	Implemented

