# LAKE COUNTY/CITY AREA PLANNING COUNCIL, CALIFORNIA

FINANCIAL STATEMENTS
TOGETHER WITH
INDEPENDENT AUDITOR'S REPORT
FOR THE YEAR ENDED
JUNE 30, 2023




## Annual Financial Report For the Year Ended June 30, 2023

## **Table of Contents**

Page INTRODUCTORY SECTION
List of Officialsi
FINANCIAL SECTION
Independent Auditor's Report
Basic Financial Statements:
Government-Wide Financial Statements:
Statement of Net Position
Fund Financial Statements:
Governmental Funds:  Balance Sheet
Notes to Basic Financial Statements
Required Supplementary Information (Unaudited):
Budgetary Comparison Schedule – Local Transportation22Budgetary Comparison Schedule – State Transit Assistance23Budgetary Comparison Schedule – State of Good Repair24Budgetary Comparison Schedule – Work Program25Budgetary Comparison Schedule – Administration26Budgetary Comparison Schedule – Reserve27Budgetary Comparison Schedule – Regional Surface Transportation Program28Budgetary Comparison Schedule – Service Authority for Freeway Emergencies29Notes to Budgetary Comparison Schedules30
Combining Nonmajor Fund Financial Statements:
Special Revenue Funds:  Combining Balance Sheet
Schedules of Allocations and Expenditures:
Schedule of Allocations and Expenditures – Local Transportation Fund
OTHER REPORT
Independent Auditor's Report on Internal Control Over Financial Reporting and on Compliance and Other Matters Based on an Audit of Financial Statements Performed in Accordance with Government Auditing Standards and the Rules and Regulations of the Transportation Development Act







## LAKE COUNTY/CITY AREA PLANNING COUNCIL List of Officials For the Year Ended June 30, 2023

## **Board of Directors**

Bruno Sabatier Supervisor, County of Lake

Moke Simon Supervisor, County of Lake

Stacey Mattina City Council Member, City of Lakeport

Kenneth Parlet City Council Member, City of Lakeport

Russell Perdock City Council Member, City of Clearlake

Russ Cremer City Council Member, City of Clearlake

Chuck Leonard Member at Large

Tim Warnement Member at Large



# FINANCIAL SECTION

- Independent Auditor's Report
- Basic Financial Statements
- Required Supplementary Information
- Combining Nonmajor Fund Financial Statements
- Schedules of Allocations and Expenditures



# **SMITH & NEWELL**

CERTIFIED PUBLIC ACCOUNTANTS

#### INDEPENDENT AUDITOR'S REPORT

To the Board of Directors Lake County/City Area Planning Council Lakeport, California

## **Report on the Audit of the Financial Statements**

#### **Opinions**

We have audited the accompanying financial statements of the governmental activities, each major fund, and the aggregate remaining fund information of Lake County/City Area Planning Council, Lakeport, California (Council), as of and for the year ended June 30, 2023, and the related notes to the financial statements, which collectively comprise the Council's basic financial statements as listed in the table of contents.

In our opinion, the financial statements referred to above present fairly, in all material respects, the respective financial position of the governmental activities, each major fund, and the aggregate remaining fund information of the Council as of June 30, 2023, and the respective changes in financial position, thereof for the year then ended in accordance with accounting principles generally accepted in the United States of America.

#### **Basis for Opinions**

We conducted our audit in accordance with auditing standards generally accepted in the United States of America and the standards applicable to financial audits contained in Government Auditing Standards, issued by the Comptroller General of the United States. Our responsibilities under those standards are further described in the Auditor's Responsibilities for the Audit of the Financial Statements section of our report. We are required to be independent of the Council and to meet our other ethical responsibilities, in accordance with the relevant ethical requirements relating to our audit. We believe that the audit evidence we have obtained is sufficient and appropriate to provide a basis for our audit opinions.

## **Responsibilities of Management for the Financial Statements**

Management is responsible for the preparation and fair presentation of the financial statements in accordance with accounting principles generally accepted in the United States of America, and for the design, implementation, and maintenance of internal control relevant to the preparation and fair presentation of financial statements that are free from material misstatement, whether due to fraud or error.

In preparing the financial statements, management is required to evaluate whether there are conditions or events, considered in the aggregate, that raise substantial doubt about the Council's ability to continue as a going concern for twelve months beyond the financial statement date, including any currently known information that may raise substantial doubt shortly thereafter.

To the Board of Directors Lake County/City Area Planning Council Lakeport, California

## **Auditor's Responsibilities for the Audit of the Financial Statements**

Our objectives are to obtain reasonable assurance about whether the financial statements as a whole are free from material misstatement, whether due to fraud or error, and to issue an auditor's report that includes our opinions. Reasonable assurance is a high level of assurance but is not absolute assurance and therefore is not a guarantee that an audit conducted in accordance with generally accepted auditing standards and Government Auditing Standards will always detect a material misstatement when it exists. The risk of not detecting a material misstatement resulting from fraud is higher than for one resulting from error, as fraud may involve collusion, forgery, intentional omissions, misrepresentations, or the override of internal control. Misstatements are considered material if there is a substantial likelihood that, individually or in the aggregate, they would influence the judgement made by a reasonable user based on the financial statements.

In performing an audit in accordance with generally accepted auditing standards and Government Auditing Standards, we:

- Exercise professional judgement and maintain professional skepticism throughout the audit.
- Identify and assess the risks of material misstatement of the financial statements, whether due to
  fraud or error, and design and perform audit procedures responsive to those risks. Such procedures
  include examining, on a test basis, evidence regarding the amounts and disclosures in the financial
  statements.
- Obtain an understanding of internal control relevant to the audit in order to design audit procedures that are appropriate in the circumstances, but not for the purpose of expressing an opinion on the effectiveness of the Council's internal control. Accordingly, no such opinion is expressed.
- Evaluate the appropriateness of accounting policies used and the reasonableness of significant accounting estimates made by management, as well as evaluate the overall presentation of the financial statements.
- Conclude whether, in our judgement, there are conditions or events, considered in the aggregate, that raise substantial doubt about the Council's ability to continue as a going concern for a reasonable period of time.

We are required to communicate with those charged with governance regarding, among other matters, the planned scope and timing of the audit, significant audit findings, and certain internal control-related matters that we identified during the audit.

To the Board of Directors Lake County/City Area Planning Council Lakeport, California

## **Required Supplementary Information**

Accounting principles generally accepted in the United States of America require that the budgetary comparison information as listed in the table of contents be presented to supplement the basic financial statements. Such information is the responsibility of management and, although not a part of the basic financial statements, is required by the Governmental Accounting Standards Board, who considers it to be an essential part of financial reporting for placing the basic financial statements in an appropriate operational, economic, or historical context. We have applied certain limited procedures to the required supplementary information in accordance with auditing standards generally accepted in the United States of America, which consisted of inquiries of management about the methods of preparing the information and comparing the information for consistency with management's responses to our inquiries, the basic financial statements, and other knowledge we obtain during our audit of the basic financial statements. We do not express an opinion or provide any assurance on the information because the limited procedures do not provide us with sufficient evidence to express an opinion or provide any assurance.

Management has omitted the Management's Discussion and Analysis that accounting principles generally accepted in the United States of America require to be presented to supplement the basic financial statements. Such missing information, although not a part of the basic financial statements, is required by the Governmental Accounting Standards Board, who considers it to be an essential part of financial reporting for placing the basic financial statements in an appropriate operational, economic or historical context. Our opinion on the basic financial statements is not affected by this missing information.

## **Supplementary Information**

Our audit was conducted for the purpose of forming opinions on the financial statements that collectively comprise the Council's basic financial statements. The accompanying combining nonmajor fund financial statements and Schedules of Allocations and Expenditures are presented for purposes of additional analysis and are not a required part of the basic financial statements. Such information is the responsibility of management and was derived from and relates directly to the underlying accounting and other records used to prepare the basic financial statements. The information has been subjected to the auditing procedures applied in the audit of the basic financial statements and certain additional procedures, including comparing and reconciling such information directly to the underlying accounting and other records used to prepare the basic financial statements or to the basic financial statements themselves, and other additional procedures in accordance with auditing standards generally accepted in the United States of America. In our opinion, the combining nonmajor fund financial statements are fairly stated, in all material respects, in relation to the basic financial statements as a whole.

#### **Other Information**

Management is responsible for the other information included in the annual report. The other information comprises the introductory section, but does not include the basic financial statements and our auditor's report thereon. Our opinions on the basic financial statements do not cover the other information, and we do not express an opinion or any form of assurance thereon.

In connection with our audit of the basic financial statements, our responsibility is to read the other information and consider whether a material inconsistency exists between the other information and the basic financial statements, or the other information otherwise appears to be materially misstated. If, based on the work performed, we conclude that an uncorrected material misstatement of the other information exists, we are required to describe it in our report.

To the Board of Directors Lake County/City Area Planning Council Lakeport, California

## **Report on Summarized Comparative Information**

The financial statements include summarized prior year comparative information. Such information does not include all of the information required to constitute a presentation in accordance with accounting principles generally accepted in the United States of America. Accordingly, such information should be read in conjunction with the Council's financial statements for the year ended June 30, 2022, from which such partial information was derived.

We have previously audited the Council's June 30, 2022 financial statements and our report, dated June 27, 2023, expressed an unmodified opinion on the financial statements. In our opinion, the summarized comparative information presented herein as of and for the year ended June 30, 2022, is consistent, in all material respects, with the audited financial statements from which it has been derived.

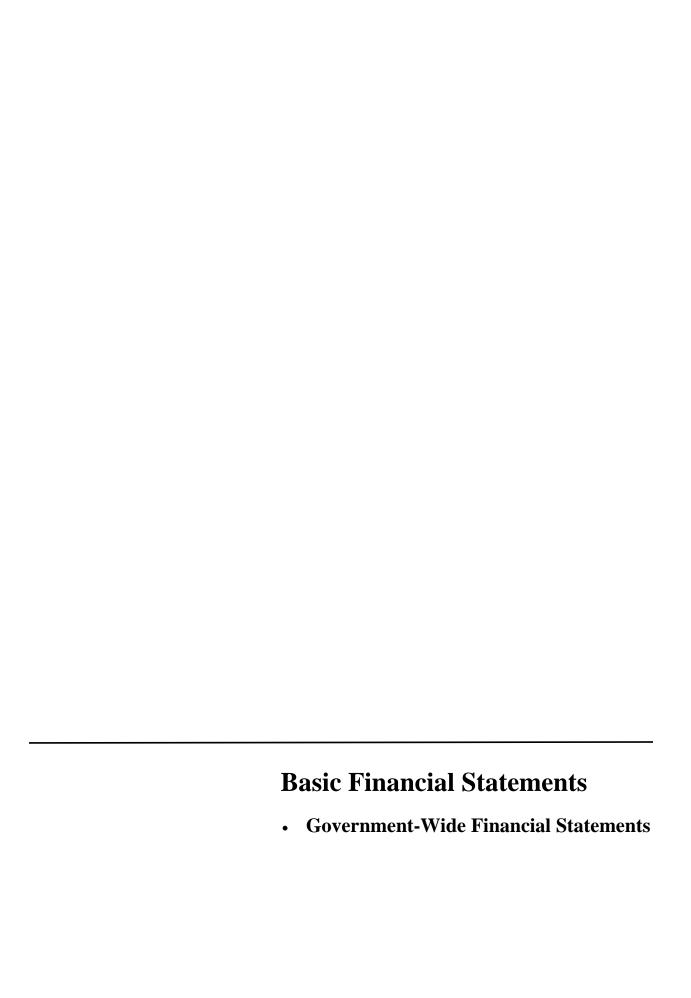
## Other Reporting Required by Government Auditing Standards

In accordance with Government Auditing Standards, we have also issued our report dated June 20, 2024, on our consideration of the Council's internal control over financial reporting and on our tests of its compliance with certain provisions of laws, regulations, contracts, and grant agreements and other matters. The purpose of that report is solely to describe the scope of our testing of internal control over financial reporting and compliance and the results of that testing, and not to provide an opinion on the effectiveness of the Council's internal control over financial reporting or on compliance. That report is an integral part of an audit performed in accordance with Government Auditing Standards in considering the Council's internal control over financial reporting and compliance.

Smith & Newell CPAs Yuba City, California

Smeth ~ June

June 20, 2024



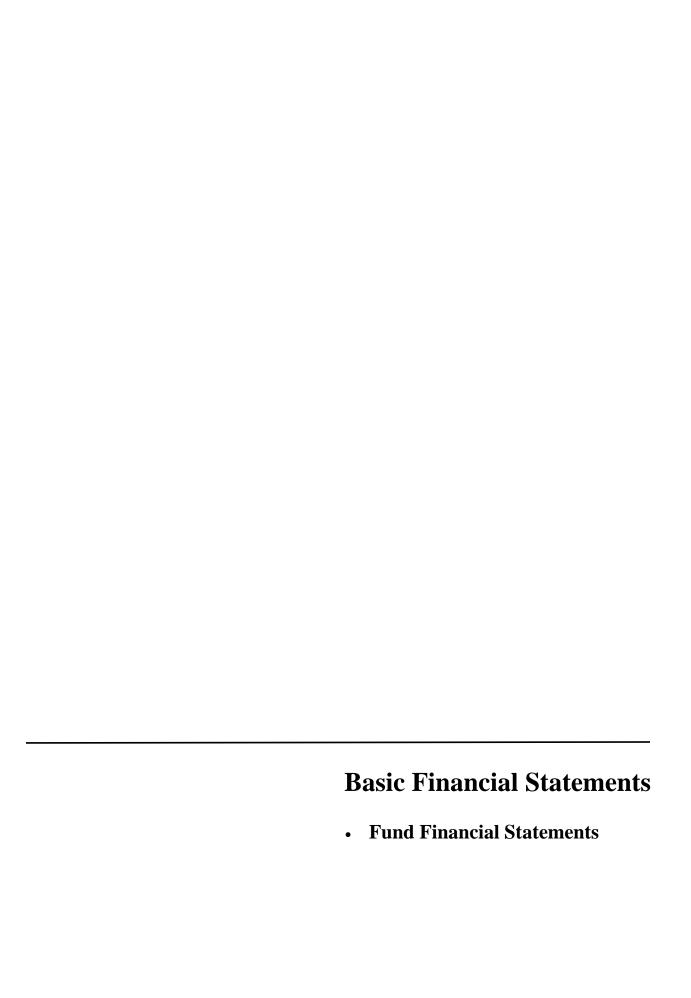


## LAKE COUNTY/CITY AREA PLANNING COUNCIL Statement of Net Position June 30, 2023

	Total Governmental Activities
ASSETS	Activities
Cash and investments	\$ 4,547,218
Receivables:	, , ,
Intergovernmental	478,319
Sales tax	358,919
Interest	19,159
Advance to Lake Transit Authority	167,660
Total Assets	5,571,275_
LIABILITIES	
Accounts payable	79,594
Total Liabilities	79,594
NET POSITION	
Restricted for:	
Unallocated apportionments	38,239
Transportation	5,453,442
<b>Total Net Position</b>	\$ 5,491,681

## Statement of Activities For the Year Ended June 30, 2023

		1	Program Revent		Net (Expense) Revenue and Changes in Net Position Total
Functions/Programs:	Expenses	Charges for Services	Operating Grants and Contributions	Capital Grants and Contributions	Governmental Activities
Governmental activities: Transportation	\$ 4,717,591	\$ -	\$ 5,918,687	\$ -	\$ 1,201,096
<b>Total Governmental Activities</b>	4,717,591		5,918,687		1,201,096
Total	\$ 4,717,591	\$ -	\$ 5,918,687	\$ -	1,201,096
	General rever	nues: nvestment earni	ngs		46,362
	Total (	General Revenu	ies		46,362
	Chang	e in Net Positio	n		1,247,458
	Net Position -	Beginning			4,178,588
	Prior period ad	justment			65,635
	Net Position -	Beginning, Res	stated		4,244,223
	Net Position -	Ending			\$ 5,491,681







## Balance Sheet Governmental Funds June 30, 2023

(With summarized comparative totals for June 30, 2022)

	Local		State Transit State of Assistance Good Repair		Work Program			
ASSETS						****		
Cash and investments	\$	1,255,371	\$	77,258	\$	209,407	\$	25,458
Receivables:								
Intergovernmental		85,875		241,676		18,648		109,395
Sales tax		358,919		-		-		-
Interest		6,672		1,295		961		-
Advance to Lake Transit Authority		167,660		-				
Total Assets	\$	1,874,497	\$	320,229	\$	229,016	\$	134,853
LIABILITIES								
Accounts payable	\$		\$	-	\$		\$	66,829
Total Liabilities		<u>-</u>						66,829
FUND BALANCES								
Restricted		1,874,497		320,229		229,016		68,024
<b>Total Fund Balances</b>		1,874,497		320,229		229,016		68,024
<b>Total Liabilities and Fund Balances</b>	\$	1,874,497	\$	320,229	\$	229,016	\$	134,853

		_		Tra	Regional Surface nsportation	fo	Service Authority for Freeway		Other Governmental		y Governmental			tals	
Adm	<u>inistration</u>		Reserve	<u>t</u>	Program	<u>E</u> 1	nergencies		Funds		2023		2022		
\$	46,191	\$	560,240	\$	995,350	\$	1,129,355	\$	248,588	\$	4,547,218	\$	3,383,573		
	682		-		-		22,043		-		478,319		426,804		
	-		-		-		-		-		358,919		382,103		
	-		2,760		1,908		5,527		36		19,159		3,796		
	-		_								167,660		102,025		
\$	46,873	\$	563,000	\$	997,258	\$	1,156,925	\$	248,624	\$	5,571,275	\$	4,298,301		
Ф	<i>5.7</i> 00	ф		ф		Ф	6.067	Ф		Ф	70.504	ф	110.712		
\$	5,798	\$		\$		\$	6,967	\$		\$	79,594	\$	119,713		
	5,798						6,967				79,594		119,713		
	41,075		563,000		997,258		1,149,958		248,624		5,491,681		4,178,588		
	41,075		563,000		997,258		1,149,958		248,624		5,491,681		4,178,588		
\$	46,873	\$	563,000	\$	997,258	\$	1,156,925	\$	248,624	\$	5,571,275	\$	4,298,301		

## Reconciliation of the Governmental Funds Balance Sheet to the Government-Wide Statement of Net Position - Governmental Activities June 30, 2023

Total Fund Balances - Total Governmental Funds	\$ 5,491,681
No adjustments were needed to reconcile the governmental funds Balance Sheet to the government-wide Statement of Net Position.	
Net Position of Governmental Activities	\$ 5,491,681



## **Statement of Revenues, Expenditures** and Changes in Fund Balances **Governmental Funds**

## For the Year Ended June 30, 2023

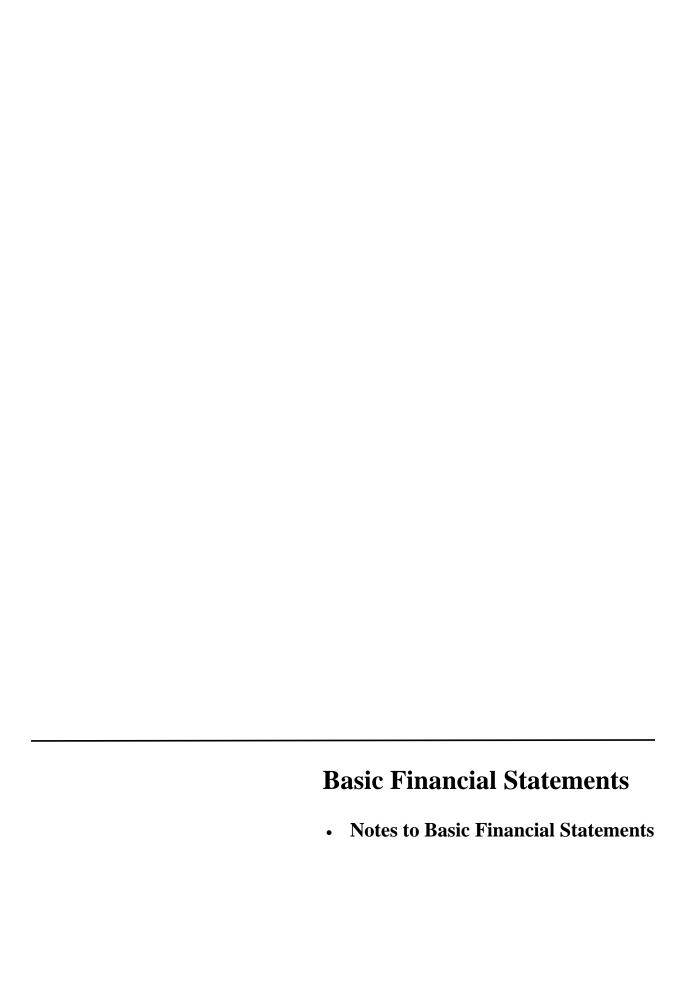
(With summarized comparative totals for June 30, 2022)

	Local Transportation	State Transit Assistance	State of Good Repair	Work Program
REVENUES				
Intergovernmental revenues:		_	_	_
Local Transportation fund	\$ 2,006,078	\$ -	\$ -	\$ -
State Transit Assistance fund	-	930,814	-	-
State of Good Repair	-	-	109,041	-
Local Transportation fund allocation	-	-	-	82,632
Rural Planning Assistance	-	-	-	313,056
FHWA SPR	-	-	-	-
FTA Section 5304	-	-	=	67,258
Planning, Programming, and Monitoring	-	-	=	47,000
Other federal grants	- 0 <i>5</i> 07 <i>5</i>	-	-	20.202
Regional early action planning Local Road Safety Plan	85,875	-	-	20,302 81
Regional Surface Transportation Program	-	-	-	01
Vehicle registration fees	-	-	-	-
Use of money	14,997	2,157	2,248	-
Other revenue	14,997	2,137	2,240	-
Other revenue				
<b>Total Revenues</b>	2,106,950	932,971	111,289	530,329
EXPENDITURES				
Current transportation:				
Planning and administration	743,595	_	_	572,127
Regional transit services	849,540	952,807	_	572,127
RSTP pass-through	015,510	-	_	_
Pedestrian and bicycle allocation	21,875	_	_	_
Regional early action planning	85,875	_	_	11,895
regional early action planning	03,073			11,075
Total Expenditures	1,700,885	952,807		584,022
<b>Excess Revenues Over (Under) Expenditures</b>	406,065	(19,836)	111,289	(53,693)
OTHER FINANCING SOURCES (USES)				
Transfers in	-	-	-	-
Transfers out	(85,000)			
<b>Total Other Financing Sources (Uses)</b>	(85,000)			
<b>Net Change in Fund Balances</b>	321,065	(19,836)	111,289	(53,693)
Fund Balances - Beginning	1,487,797	340,065	117,727	121,717
Prior period adjustment	65,635			
Fund Balances - Beginning, Restated	1,553,432	340,065	117,727	121,717
Fund Balances - Ending	\$ 1,874,497	\$ 320,229	\$ 229,016	\$ 68,024

		Regional Surface Transportation	Service Authority for Freeway	Other Governmental	То	tals
Administration	Reserve	Program	Emergencies	Funds	2023	2022
<u>riammstration</u>	Treser ve	Trogram	Emergenees	Tunus	2023	2022
\$ -	\$ -	\$ -	\$ -	\$ -	\$ 2,006,078	\$ 2,058,365
-	-	-	-	-	930,814	608,161
-	-	-	-	-	109,041	99,422
606,276	-	-	-	21,875	710,783	779,921
=	=	-	-	=	313,056	324,663
-	-	-	-	-	- - 67.259	96,423
-	-	-	-	-	67,258	28,659
-	-	-	-	-	47,000	56,000
682	-	-	-	-	106.950	360,464
082	-	-	-	-	106,859 81	76,198
-	-	1,544,305	-	-	1,544,305	681,856
_		1,544,505	83,412		83,412	83,556
_	7,303	3,977	15,578	102	46,362	8,041
_	7,303	5,711	13,376	102	40,302	674
		· ———				0/4
606,958	7,303	1,548,282	98,990	21,977	5,965,049	5,262,403
	7,303	1,540,202	70,770	21,777	3,703,047	3,202,403
613,514	-	-	34,400	-	1,963,636	2,472,596
-	-	-	-	-	1,802,347	1,467,446
-	-	831,963	-	-	831,963	404,341
-	-	-	-	-	21,875	24,413
		<u>-</u>			97,770	
613,514		831,963	34,400		4,717,591	4,368,796
(6.556)	7,303	716 210	64,590	21,977	1,247,458	893,607
(6,556)	7,303	716,319	04,390	21,977	1,247,436	893,007
-	85,000	-	-	-	85,000	469,780
					(85,000)	(469,780)
	85,000	<u> </u>				
(6,556)	92,303	716.319	64.590	21.977	1.247.458	893,607
(0,550)	92,303	/10,319	04,390	21,977	1,247,436	693,007
47,631	470,697	280,939	1,085,368	226,647	4,178,588	3,284,981
,	,	,	, , -	,	, , ,	. ,
<del>-</del>		· <del></del>			65,635	
47,631	470,697	280,939	1,085,368	226,647	4,244,223	3,284,981
\$ 41,075	\$ 563,000	\$ 997,258	\$ 1,149,958	\$ 248,624	\$ 5,491,681	\$ 4,178,588

Reconciliation of the Statement of Revenues, Expenditures and Changes in Fund Balances of Governmental Funds to the Government-Wide Statement of Activities - Governmental Activities For the Year Ended June 30, 2023

Net Change in Fund Balance - Total Governmental Funds	\$ 1,247,458
No adjustments were needed to reconcile the net change in fund balance to the change in net position.	
Change in Net Position of Governmental Activities	\$ 1,247,458





Notes to Basic Financial Statements For the Year Ended June 30, 2023

#### NOTE 1: SUMMARY OF SIGNIFICANT ACCOUNTING POLICIES

## A. Reporting Entity

The Lake County/City Area Planning Council, the regional transportation planning agency for the County of Lake, was established in 1972 pursuant to the Transportation Development Act. The Council is responsible for transportation planning activities as well as administration of the Local Transportation funds, State Transit Assistance fund, Transportation Planning fund, and the Bicycle/Pedestrian funds received from the State.

The Council receives monies and allocates these monies for the planning, management, and operation of public transportation systems within the County of Lake. The Council also has the authority to allocate monies for other transportation related activities including street and road projects.

## **Component Units**

Generally accepted accounting principles require government financial statements to include the primary government and its component units. Component units of a governmental entity are legally separate entities for which the primary government is considered to be financially accountable and for which the nature and significance of their relationship with the primary government are such that exclusion would cause the combined financial statements to be misleading. The primary government is considered to be financially accountable if it appoints a majority of an organization's governing body and is able to impose its will on that organization or there is a potential for the organization to provide specific financial benefits to or impose specific financial burdens on the primary government.

Based on the application of the criteria set forth by the Governmental Accounting Standards Board, management has determined that there are no component units of the Council.

#### **Related Organizations**

The County of Lake performs various services for the Council including risk management through the County's risk management program. However, the County is not financially accountable for this organization and therefore the Council is not a component unit under Statement Nos. 14, 39 and 61 of the Governmental Accounting Standards Board.

## **B.** Basis of Presentation

## **Government-Wide Financial Statements**

The Statement of Net Position and Statement of Activities display information on all the activities of the Council. These statements include only the financial activities of the Council. Eliminations have been made to minimize double counting of internal activities. Interfund services provided and used are not eliminated in the process of consolidation. These statements report the governmental activities of the Council, which are normally supported by intergovernmental revenues. The Council had no business-type activities at June 30, 2023.

## Notes to Basic Financial Statements For the Year Ended June 30, 2023

#### NOTE 1: SUMMARY OF SIGNIFICANT ACCOUNTING POLICIES (CONTINUED)

## **B.** Basis of Presentation (Continued)

## **Government-Wide Financial Statements (Continued)**

The Statement of Activities presents a comparison between direct expenses and program revenues for each function of the Council's governmental activities. Direct expenses are those that are specifically associated with a program or function and therefore, are clearly identifiable to a particular function. Program revenues include 1) charges paid by the recipients of goods and services offered by the program, 2) operating grants and contributions, and 3) capital grants and contributions. Taxes and other items not properly included among program revenues are presented instead as general revenues.

#### **Fund Financial Statements**

Fund financial statements of the Council are organized into funds, each of which is considered to be a separate accounting entity. Each fund is accounted for by providing a separate set of self-balancing accounts that constitute its assets, deferred outflows of resources, liabilities, deferred inflows of resources, fund equity, revenues, and expenditures. The funds of the Council are organized into the governmental category. The emphasis is placed on major funds. Each is displayed in a separate column.

The Council reports the following major governmental funds:

- The Local Transportation fund is a special revenue fund used to account for the local transportation activities. Funding comes from transportation fund allocations.
- The State Transit Assistance fund is a special revenue fund used to account for the receipt and expenditure of State Transit Assistance funds. Funding comes primarily from state transit assistance fund allocations.
- The State of Good Repair fund is a special revenue fund used to account for the receipt and expenditure of State of Good Repair funds. Funding comes primarily from state of good repair allocations.
- The Work Program fund is a special revenue fund used to account for monies expended in relation to the overall work program. Funding comes primarily from rural planning assistance, PPM, and other grants.
- The Administration fund is a special revenue fund used to account for monies expended in relation to local transportation fund administration. Funding comes primarily from local transportation fund allocations.
- The Reserve fund is a special revenue fund used to account for local transportation fund reserves and the related expenditures for acquisition of transportation vehicles for the Lake Transit Authority. Funding comes primarily from local transportation fund allocations.
- The Regional Surface Transportation Program fund (RSTP) is a special revenue fund used to account for activity related to RSTP projects. Funding comes primarily from state grants.

Notes to Basic Financial Statements For the Year Ended June 30, 2023

## NOTE 1: SUMMARY OF SIGNIFICANT ACCOUNTING POLICIES (CONTINUED)

## **B.** Basis of Presentation (Continued)

## **Fund Financial Statements (Continued)**

• The Service Authority for Freeway Emergencies fund (SAFE) is a special revenue fund used to account for activity related to SAFE funding. Funding comes primarily from vehicle registration fees.

## C. Basis of Accounting and Measurement Focus

The government-wide financial statements are reported using the economic resources measurement focus and the accrual basis of accounting. Revenues are recorded when earned and expenses are recorded at the time liabilities are incurred, regardless of when the related cash flows take place. Nonexchange transactions, in which the Council gives (or receives) value without directly receiving (or giving) equal value in exchange, include sales tax, grants, entitlements, and donations. Under the accrual basis, revenues from sales tax are recognized when the underlying transactions take place. Revenues from grants, entitlements, and donations are recognized in the fiscal year in which all eligibility requirements have been satisfied.

Governmental funds are reported using the current financial resources measurement focus and the modified accrual basis of accounting. Under this method, revenues are recognized when measurable and available. Sales taxes, interest, and certain state and federal grants are considered susceptible to accrual and are accrued when their receipt occurs within sixty days after the end of the fiscal year. Expenditures are generally recorded when a liability is incurred, as under accrual accounting. However, debt service expenditures as well as expenditures related to claims and judgments are recorded only when payment is due. General capital asset acquisitions are reported as expenditures in the governmental funds. Proceeds of governmental long-term debt and acquisitions under capital leases are reported as other financing sources.

## D. Non-Current Governmental Assets/Liabilities

Non-current governmental assets and liabilities, such as capital assets and long-term liabilities, are reported in the governmental activities column in the government-wide Statement of Net Position.

#### E. Investments

The Council pools all cash and investments with the County of Lake. The Lake County Treasury is an external investment pool for the Council and the Council is considered an involuntary participant. The Council's share in this pool is displayed in the accompanying financial statements as cash and investments.

Participant's equity in the investment pool is determined by the dollar amount of participants deposits, adjusted for withdrawals and distributed investment income. Investment income is determined on an amortized cost basis. Interest payments, accrued interest, accreted discounts, amortized premiums and realized capital gains and losses, net of administrative fees, are apportioned to pool participants every quarter. This method differs from the fair value method used to value investments in these financial statements as unrealized gains and losses are not apportioned to pool participants.

## F. Receivables

Receivables consist mainly of intergovernmental and sales tax revenues. Management believes its receivables are fully collectible and, accordingly, no allowance for doubtful accounts is required.

## Notes to Basic Financial Statements For the Year Ended June 30, 2023

## NOTE 1: SUMMARY OF SIGNIFICANT ACCOUNTING POLICIES (CONTINUED)

## G. Inventory

Inventories are recorded as expenditures at the time inventory is purchased rather than when consumed. Records are not maintained of inventory and supplies on hand, although these amounts are not considered material.

## H. Advance to Lake Transit Authority

On January 22, 2021, the Council made an interest-free advance of 2021-2022 Local Transportation Funds to Lake Transit Authority in the amount of \$167,660 to cover delays in reimbursable grant funding. As of June 30, 2023, the Lake Transit Authority has not repaid this amount.

## I. Capital Assets

Capital assets would be valued at historical cost, or estimated historical cost if actual historical cost was not available. Contributed capital assets would be recorded at their acquisition value on the date donated. Major outlays for capital assets and improvements would be capitalized as projects are constructed.

Capital assets used in operations would be depreciated or amortized using the straight-line method over its estimated useful life in the government-wide financial statements.

At June 30, 2023, the Council did not have any capital assets.

## J. Interfund Transactions

Interfund transactions are reflected as either loans, services provided or used, reimbursements or transfers.

Loans reported as receivables and payables are referred to as either "due to/from other funds" (i.e., the current portion of interfund loans) or "advances to/from other funds" (i.e., the noncurrent portion of interfund loans) as appropriate and are subject to elimination upon consolidation. Advances between funds, as reported in the fund financial statements, are offset by a nonspendable fund balance account in applicable governmental funds to indicate that they are not in spendable form.

Services provided or used, deemed to be at market or near market rates, are treated as revenues and expenditures or expenses. These services provide information on the net cost of each government function and therefore are not eliminated in the process of preparing the government-wide Statement of Activities.

Reimbursements occur when the funds responsible for particular expenditures repay the funds that initially paid for them. Such reimbursements are reflected as expenditures in the reimbursing fund and reductions to expenditures or expenses in the reimbursed fund.

All other interfund transactions are treated as transfers. Transfers between funds are netted as part of the reconciliation to the government-wide presentation.

## K. Compensated Absences and Other Postemployment Benefits

The Council does not currently have any employees. Therefore, there is no liability for compensated absences or other postemployment benefits.

Notes to Basic Financial Statements For the Year Ended June 30, 2023

#### NOTE 1: SUMMARY OF SIGNIFICANT ACCOUNTING POLICIES (CONTINUED)

#### L. Management Contract

The Council pays an administration fee to Davey-Bates Consulting for all administration and management of the Council. The total amount paid for administration and management for the year ended June 30, 2021 was \$577,444 and was included in expenditures in the Administration and the Service Authority for Freeway Emergency funds.

#### M. Deferred Outflows/Inflows of Resources

In addition to assets, the statement of financial position will sometimes report a separate section for deferred outflows of resources. This separate financial statement element, deferred outflows of resources, represents a consumption of net position that applies to a future period and so will not be recognized as an outflow of resources (expense/expenditure) until then. At June 30, 2023, the Council did not have any deferred outflows of resources.

In addition to liabilities, the statement of financial position will sometimes report a separate section for deferred inflows of resources. This separate financial statement element, deferred inflows of resources, represents an acquisition of net position that applies to a future period and so will not be recognized as an inflow of resources (revenue) until that time. At June 30, 2023, the Council did not have any deferred inflows of resources.

#### N. Estimates

The preparation of basic financial statements in conformity with accounting principles generally accepted in the United States of America requires management to make estimates and assumptions that affect certain reported amounts and disclosures. Accordingly, actual results could differ from those estimates.

#### O. Implementation of Governmental Accounting Standards Board (GASB) Statements

The following Governmental Accounting Standards Board (GASB) Statements have been implemented, if applicable, in the current financial statements.

**Statement No. 91,** Conduit Debt Obligations. This statement improves the comparability of financial reporting for issuers by eliminating the option to recognize a liability for a conduit debt obligation.

**Statement No. 94,** Public-Private and Public-Public Partnerships and Availability Payment Arrangements. This statement will improve financial reporting by establishing the definitions of PPPs and APAs and providing uniform guidance on accounting and financial reporting for transactions that meet those definitions.

**Statement No. 96**, Subscription-Based Information Technology Arrangements. This statement will improve financial reporting by establishing a definition for SBITAs and providing uniform guidance for accounting and financial reporting for transactions that meet that definition. The definition and uniform guidance will result in greater consistency in practice.

Notes to Basic Financial Statements For the Year Ended June 30, 2023

#### NOTE 1: SUMMARY OF SIGNIFICANT ACCOUNTING POLICIES (CONTINUED)

## O. Implementation of Governmental Accounting Standards Board (GASB) Statements (Continued)

**Statement No. 99**, Omnibus 2022. This statement will enhance comparability in the application of accounting and financial reporting requirements and will improve the consistency of authoritative literature. Consistent authoritative literature enables governments and other stakeholders to more easily locate and apply the correct accounting and financial reporting provisions, which improves the consistency with which such provisions are applied. The comparability of financial statements also will improve as a result of this Statement. Better consistency and comparability improve the usefulness of information for users of state and local government financial statements.

## P. Future Accounting Pronouncements

The following GASB Statements will be implemented, if applicable, in future financial statements:

- Statement No. 99 "Omnibus 2022" The requirements of this statement related to financial guarantees and the classification and reporting of derivative instruments within the scope of Statement 53 are effective for fiscal years beginning after June 15, 2023. (FY 23/24)
- Statement No. 100 "Accounting Changes and Error Corrections an amendment of GASB Statement No. 62" The requirements of this statement are effective for fiscal years beginning after June 15, 2023. (FY 23/24)
- Statement No. 101 "Compensated Absences" The requirements of this statement are effective for fiscal years beginning after December 15, 2023. (FY 24/25)

## NOTE 2: STEWARDSHIP, COMPLIANCE, AND ACCOUNTABILITY

## A. Restatement of Net Position/Fund Balance

Adjustments resulting from errors or a change to comply with provisions of the accounting standards are treated as adjustments to prior periods. Accordingly, the Council reports these changes as restatements of beginning net position/fund balance. During the current year the Council reported a prior period adjustment to correct a prior year understatement of the Advance to the Lake Transit Authority.

The impact of the restatement on the net position of the government-wide financial statements as previously reported is presented below:

	Overnmental Activities
Net Position, June 30, 2022 as previously reported	\$ 4,178,588
Adjustment associated with:  Correction of prior year understatement of the Advance to the Lake Transit Authority	 65,635
Total Adjustments	 65,635
Net Position, July 1, 2022 as restated	\$ 4,244,223

## Notes to Basic Financial Statements For the Year Ended June 30, 2023

## NOTE 2: STEWARDSHIP, COMPLIANCE, AND ACCOUNTABILITY (CONTINUED)

## A. Restatement of Net Position/Fund Balance (Continued)

The impact of the restatement on the net fund balance of the fund financial statements as previously reported is presented below:

	Tra	Local Insportation Funds
Fund Balance, June 30, 2022 as previously reported	\$	1,487,797
Adjustment associated with:  Correction of prior year understatement of the Advance to the Lake Transit Authority		65,635
Total Adjustments		65,635
Fund Balance, July 1, 2022 as restated	\$	1,553,432

#### NOTE 3: CASH AND INVESTMENTS

## A. Financial Statement Presentation

As of June 30, 2023, the Council's cash and investments consisted of the following:

Investments:

Lake County Treasurer's pool	\$ 4,547,218
Total Cash and Investments	\$ 4,547,218

## **B.** Investments

The Council does not have a formal investment policy. At June 30, 2023, all investments of the Council were in the County of Lake investment pool. Under the provisions of the County's investment policy and the California Government Code, the County may invest or deposit in the following:

Bankers' Acceptances

Commercial Paper

Local Agency Investment Fund (LAIF)

Mutual Funds

Medium Term Corporate Notes

Negotiable Certificates of Deposit

Repurchase Agreements

Securities of the Federal Government or its Agencies

State of California Obligations

Local Agency Bonds

**Treasury Obligations** 

Obligations of California Local Agencies

## Notes to Basic Financial Statements For the Year Ended June 30, 2023

## NOTE 3: CASH AND INVESTMENTS (CONTINUED)

#### **B.** Investments

Fair Value of Investments - The Council measures and records its investments using fair value measurement guidelines established by generally accepted accounting principles. These guidelines recognize a three-tiered fair value hierarchy as follows:

Level 1: Quoted prices for identical investments in active markets; Level 2: Observable inputs other than quoted market prices; and,

Level 3: Unobservable inputs

As of June 30, 2023, the Council held no individual investments. Accordingly, the measurement of fair value for the Council's proportionate share of investments in the County investment pool is based on uncategorized inputs not defined as Level 1, Level 2, or Level 3. Required disclosure information regarding categorization of investments and other deposit and investment risk disclosure can be found in the County's financial statements. The County of Lake's financial statements may be obtained by contacting the County of Lake Auditor-Controller's office at 255 North Forbes Street, Lakeport, Ca 95453.

Interest Rate Risk - Interest rate risk is the risk of loss due to the fair value of an investment falling due to interest rates rising. Generally, the longer the maturity of an investment, the greater the sensitivity of its fair value to changes in market interest rates. To limit exposure to fair value losses from increases in interest rates, the County limits investment maturities to a term appropriate to the need for funds so as to permit the County to meet all projected obligations.

Credit Risk - Credit risk is the risk that an issuer of an investment will not fulfill its obligation to the holder of the investment. This is measured by the assignment of a rating by a nationally recognized statistical rating organization. The County's investment policy sets specific parameters by type of investment to be met at the time of purchase. As of June 30, 2023, the Council's investments were all held with the County of Lake investment pool which is not rated by a nationally recognized statistical rating organization.

Custodial Credit Risk - Custodial credit risk for investments is the risk that, in the event of the failure of a depository financial institution, the Council will not be able to recover its deposits or collateral securities that are in the possession of an outside party. With respect to investments, custodial credit risk generally applies only to direct investments in marketable securities. Custodial credit risk does not apply to a local government's indirect investments in securities through the use of mutual funds or government investment pools.

Concentration of Credit Risk - Concentration of credit risk is the risk of loss attributed to the magnitude of the Council's investment in a single issuer of securities. When investments are concentrated in one issuer, this concentration presents a heightened risk of potential loss. State law and the investment policy of the County contain limitations on the amount that can be invested in any one issuer. All investments of the Council were in the Lake County investment pool which contains a diversification of investments.

## Notes to Basic Financial Statements For the Year Ended June 30, 2023

## NOTE 3: CASH AND INVESTMENTS (CONTINUED)

#### C. Investment in External Pool

The Lake County Pooled Investment Fund is a pooled investment fund program governed by the County which monitors and reviews the management of public funds maintained in the investment pool in accordance with the County investment policy and the California Government Code. The Board of Supervisors review and approve the investment policy annually. The County Treasurer prepares and submits a comprehensive investment report to the Board of Supervisors every month. The report covers the type of investments in the pool, maturity dates, par value, actual cost and fair value. Investments in the Lake County Pooled Investment fund are regarded as highly liquid as deposits and withdrawals can be made at any time without penalty. The Pool does not impose a maximum investment limit. Required disclosure information regarding categorization of investments and other deposit and investment risk disclosures can be found in the County's financial statements. The County of Lake's financial statements may be obtained by contacting the County of Lake Auditor-Controller's office at 255 North Forbes Street, Lakeport, CA 95453.

## NOTE 4: INTERFUND TRANSACTIONS

#### **Transfers**

Transfers are indicative of reimbursement of various Council operations and re-allocations of special revenues. The following are the interfund transfer balances as of June 30, 2023:

Local Transportation Reserve	TransfersIn	Tr	ansfers Out
	\$ - 85,000	\$	85,000
Total	<u>\$ 85,000</u>	\$	85,000

## NOTE 5: NET POSITION

The government-wide financial statements utilize a net position presentation. Net position is categorized as net investment in capital assets, restricted and unrestricted.

- Net investment in capital assets consists of capital assets including restricted capital assets, net
  of accumulated depreciation and reduced by the outstanding balances of any bonds, mortgages,
  notes or other borrowings that are attributable to the acquisition, construction or improvement of
  those assets.
- **Restricted net position** consists of net position with constraints placed on the use either by (1) external groups such as creditors, grantors, contributors or laws or regulations of other governments; or (2) law through constitutional provisions or enabling legislation.
- **Unrestricted net position** all other net position that does not meet the definition of "restricted" or "net investment in capital assets".

## Notes to Basic Financial Statements For the Year Ended June 30, 2023

## NOTE 5: NET POSITION (CONTINUED)

#### **Net Position Flow Assumption**

When a government funds outlays for a particular purpose from both restricted and unrestricted resources, a flow assumption must be made about the order in which the resources are considered to be applied. When both restricted and unrestricted net position are available, it is considered that restricted resources are used first, followed by the unrestricted resources.

#### NOTE 6: FUND BALANCES

As prescribed by GASB Statement No. 54, governmental funds report fund balance in classifications based primarily on the extent to which the Council is bound to honor constraints on the specific purposes for which amounts in the funds can be spent. Fund balances for governmental funds can be made up of the following:

- Nonspendable fund balance amounts that cannot be spent because they are either (a) not in spendable form, or (b) legally or contractually required to be maintained intact. The "not in spendable form" criterion includes items that are not expected to be converted to cash, for example: inventories and prepaid amounts.
- **Restricted fund balance** amounts with constraints placed on their use that are either (a) externally imposed by creditors, grantors, contributors, or laws or regulations of other governments; or (b) imposed by law through constitutional provisions or enabling legislation.
- Committed fund balance amounts that can only be used for the specific purposes determined by formal action of the Council's highest level of decision-making authority. The Board of Directors is the highest level of decision-making authority for the Council that can, by Board action, commit fund balance. Once adopted, the limitation imposed remains in place until a similar action is taken to remove or revise the limitation. The underlying action that imposed the limitation needs to occur no later than the close of the reporting period.
- Assigned fund balance amounts that are constrained by the Council's intent to be used for specific purposes. The intent can be established at either the highest level of decision-making, or by a body or an official designated for that purpose.
- Unassigned fund balance the negative residual amount when expenditures incurred exceed the amounts that are restricted, committed, or assigned.

## Notes to Basic Financial Statements For the Year Ended June 30, 2023

## NOTE 6: FUND BALANCES (CONTINUED)

The fund balances for all major and nonmajor governmental funds as of June 30, 2023, were distributed as follows:

	Restricted for:										
		allocated ortionments	Tra	nsportation	Total						
Local Transportation	\$	38,239	\$	1,836,258	\$ 1,874,497						
State Transit Assistance		-		320,229	320,229						
State of Good Repair		-		229,016	229,016						
Work Program		-		68,024	68,024						
Administration		-		41,075	41,075						
Reserve		-		563,000	563,000						
Regional Surface Transportation Program		-		997,258	997,258						
Service Authority of Freeway Emergencies		-		1,149,958	1,149,958						
Other Governmental Funds				248,624	248,624						
Totals	\$	38,239	\$	5,453,442	\$ 5,491,681						

## **Fund Balance Flow Assumption**

When a government funds outlays for a particular purpose from both restricted and unrestricted resources (the total of committed, assigned, and unassigned fund balance), a flow assumption must be made about the order in which the resources are considered to be applied. When both restricted and unrestricted fund balance are available, it is considered that restricted fund balance is depleted before using any of the components of unrestricted fund balance. Further, when the components of unrestricted fund balance can be used for the same purpose, committed fund balance is depleted first, followed by assigned fund balance. Unassigned fund balance is applied last.

## **Fund Balance Policy**

The Board of Directors has adopted a formal fund balance or minimum fund balance policy by passage of an ordinance.

#### NOTE 7: RISK MANAGEMENT

The Council is exposed to various risks of loss related to torts; theft of, damage to, and destruction of assets; errors and omissions; injuries to employees; and natural disasters. The Council is covered under the County of Lake's risk management programs.

#### NOTE 8: RELATED PARTY TRANSACTIONS


The County of Lake provides accounting and risk management services for the Council. Related party expenditures incurred for the fiscal year ended June 30, 2023 were \$6,000.

## NOTE 9: OTHER INFORMATION

#### A. Subsequent Events

Management has evaluated events subsequent to June 30, 2023 through June 20, 2024, the date on which the financial statements were available for issuance. Management has determined no subsequent events requiring disclosure have occurred.







## Required Supplementary Information Budgetary Comparison Schedule Local Transportation - Major Special Revenue Fund For the Year Ended June 30, 2023

Original Budget		Final Budget	Actual Amounts (Budgetary Basis)	Variance with Final Budget Positive (Negative)
REVENUES  Local Transportation fund Regional early action planning Use of money	\$ 2,506,733	\$ 2,860,872	\$ 2,006,078 85,875 14,997	\$ (854,794) 85,875 14,997
Total Revenues	2,506,733	2,860,872	2,106,950	(753,922)
EXPENDITURES  Current transportation:  Planning and administration  Regional transit services  Pedestrian and bicycle allocation  Regional early action planning	861,088 849,540 241,326	968,983 849,540 241,326	743,595 849,540 21,875 85,875	225,388 - 219,451 (85,875)
Total Expenditures	1,951,954	2,059,849	1,700,885	358,964
<b>Excess Revenues Over (Under) Expenditures</b>	554,779	801,023	406,065	(394,958)
OTHER FINANCING SOURCES (USES) Transfers out	(85,000)	(331,244)	(85,000)	246,244
<b>Total Other Financing Sources (Uses)</b>	(85,000)	(331,244)	(85,000)	246,244
Net Change in Fund Balances	469,779	469,779	321,065	(148,714)
Fund Balances - Beginning	1,487,797	1,487,797	1,487,797	-
Prior period adjustment	65,635	65,635	65,635	
Fund Balances - Beginning, Restated	1,553,432	1,553,432	1,553,432	
Fund Balances - Ending	\$ 2,023,211	\$ 2,023,211	\$ 1,874,497	\$ (148,714)

## Required Supplementary Information Budgetary Comparison Schedule State Transit Assistance - Major Special Revenue Fund For the Year Ended June 30, 2023

	Original Final Budget Budget		Amounts al Final (Budgetary		udgetary			
REVENUES	Φ.	<25 22 F	Φ.	1.022.044	Φ.	020.01.4	Φ.	(102.020)
State Transit Assistance fund Use of money	\$	627,325	\$ 	1,033,844	\$	930,814 2,157	\$	(103,030) 2,157
<b>Total Revenues</b>		627,325		1,033,844		932,971		(100,873)
EXPENDITURES Current transportation:								
Regional transit services		627,325		1,033,844		952,807		81,037
Total Expenditures		627,325		1,033,844		952,807		81,037
<b>Net Change in Fund Balances</b>		-		-		(19,836)		(19,836)
Fund Balances - Beginning		340,065		340,065		340,065		
Fund Balances - Ending	\$	340,065	\$	340,065	\$	320,229	\$	(19,836)

## Required Supplementary Information Budgetary Comparison Schedule State of Good Repair - Major Special Revenue Fund For the Year Ended June 30, 2023

	Original Final Budget Budget		, , , , , , , , , , , , , , , , , , ,			Fir	riance with nal Budget Positive Negative)
REVENUES State of Good Repair Use of money	\$	103,325	\$	210,286	\$ 109,041 2,248	\$	(101,245) 2,248
<b>Total Revenues</b>		103,325		210,286	111,289		(98,997)
EXPENDITURES  Current transportation:  Regional transit services		103,325		210,286			210,286
Total Expenditures		103,325	·	210,286	 		210,286
<b>Net Change in Fund Balances</b>		-		-	111,289		111,289
Fund Balances - Beginning		117,727		117,727	 117,727		_
Fund Balances - Ending	\$	117,727	\$	117,727	\$ 229,016	\$	111,289

## Required Supplementary Information Budgetary Comparison Schedule Work Program - Major Special Revenue Fund For the Year Ended June 30, 2023

	Original Final Budget Budget		Actual Amounts (Budgetary Basis)	Variance with Final Budget Positive (Negative)
REVENUES				
Intergovernmental revenues:				
Local Transportation fund allocation	\$ -	\$ -	\$ 82,632	\$ 82,632
Rural Planning Assistance	304,000	322,422	313,056	(9,366)
FTA Section 5304	-	-	67,258	67,258
Planning, Programming, and Monitoring	62,000	77,457	47,000	(30,457)
Regional early action planning	<del>-</del>	<del>-</del>	20,302	20,302
Sustainable communities grant	75,250	74,922	<del>-</del>	(74,922)
Local Road Safety Plan	-	-	81	81
FTA 5311 allocations	406,458	406,458	-	(406,458)
FTA 5311 CARES allocations	1,938,320	1,938,320		(1,938,320)
<b>Total Revenues</b>	2,786,028	2,819,579	530,329	(2,289,250)
EXPENDITURES				
Current transportation:				
Overall Work Program:				
600 - Regional planning and intergovernmental				
coordination	155,743	155,743	150,351	5,392
601 - TDA activities and coordination	61,396	61,396	38,332	23,064
602 - Transit planning and performance monitoring	16,950	16,950	16,950	· -
603 - Lake County priority interregional facilities study	100,000	100,000	39,425	60,575
605 - Federal and state grant preparation, monitoring	,	,	,	,
program	57,372	57,372	52,835	4,537
606 - Speed zone studies	12,500	12,500	12,500	· -
607 - Special studies	95,585	95,585	75,016	20,569
608 - Planning, programming & monitoring	53,646	53,646	33,347	20,299
609 - Sustainable transportation planning	12,199	12,199	12,199	´ <u>-</u>
610 - Active transportation	10,000	10,000	10,000	-
611 - Pavement management program update	46,811	46,811	44,266	2,545
612 - Technology support services	9,900	9,900	3,000	6,900
613 - Transportation information outreach	4,500	4,500	· <u>-</u>	4,500
614 - Regional and active transportation plans update	-	-	1,663	(1,663)
615 - Lake County Transit development plan update	84,628	84,628	75,973	8,655
616 - Training	11,470	11,470	6,270	5,200
Regional early action planning	-	-	11,895	(11,895)
Sustainable communities grant	75,250	74,922	-	74,922
FTA 5311 allocations	406,458	406,458	-	394,563
FTA 5311 CARES allocations	1,938,320	1,938,320		1,938,320
Total Expenditures	3,152,728	3,152,400	584,022	2,556,483
<b>Net Change in Fund Balances</b>	(366,700)	(332,821)	(53,693)	267,233
Fund Balances - Beginning	121,717	121,717	121,717	
Fund Balances - Ending	\$ (244,983)	\$ (211,104)	\$ 68,024	\$ 267,233

## Required Supplementary Information Budgetary Comparison Schedule Administration - Major Special Revenue Fund For the Year Ended June 30, 2023

	Original Final Budget Budget		Actual Amounts (Budgetary Basis)		Fina P	ance with al Budget ositive egative)		
REVENUES	d.	606.067	Ф	606.267	Ф	(0) (07)	Ф	0
Local Transportation fund allocation Regional early action planning	\$	606,267	\$	606,267	\$	606,276 682	\$	9 682
<b>Total Revenues</b>		606,267		606,267		606,958		691
EXPENDITURES								
Current transportation:		606.067		606.067		(10.514		(7.047)
Planning and administration		606,267		606,267		613,514		(7,247)
Total Expenditures		606,267		606,267		613,514		(7,247)
<b>Net Change in Fund Balances</b>		-		-		(6,556)		(6,556)
Fund Balances - Beginning		47,631		47,631		47,631		
Fund Balances - Ending	\$	47,631	\$	47,631	\$	41,075	\$	(6,556)

## Required Supplementary Information Budgetary Comparison Schedule Reserve - Major Special Revenue Fund For the Year Ended June 30, 2023

	Original Final Budget Budget		Actual Amounts (Budgetary Basis)		Variance with Final Budget Positive (Negative)	
REVENUES	¢.	¢	d.	7 202	¢	7 202
Use of money	\$ -	_ \$ -	\$	7,303	\$	7,303
<b>Total Revenues</b>				7,303		7,303
EXPENDITURES						
Current transportation:						
Planning and administration	469,780	469,780		-		469,780
Total Expenditures	469,780	469,780				469,780
<b>Excess Revenues Over (Under) Expenditures</b>	(469,780	(469,780)		7,303		477,083
OTHER FINANCING SOURCES (USES)						
Transfers in	469,780	469,780		85,000		(384,780)
	•			· ·		
<b>Total Other Financing Sources (Uses)</b>	469,780	469,780		85,000		(384,780)
<b>Net Change in Fund Balances</b>	-	-		92,303		92,303
Fund Balances - Beginning	470,697	470,697		470,697		
Fund Balances - Ending	\$ 470,697	\$ 470,697	\$	563,000	\$	92,303

# Required Supplementary Information Budgetary Comparison Schedule Regional Surface Transportation Program - Major Special Revenue Fund For the Year Ended June 30, 2023

	<del>8</del>		Final Budget		(= ====================================		Variance with Final Budget Positive (Negative)	
REVENUES Other State grants Use of money	\$	700,917 -	\$	981,341	\$	1,544,305 3,977	\$	562,964 3,977
<b>Total Revenues</b>		700,917		981,341		1,548,282		566,941
EXPENDITURES  Current transportation: RSTP pass-through		700,917		981,341		831,963		149,378
Total Expenditures		700,917		981,341		831,963		149,378
<b>Net Change in Fund Balances</b>		-		-		716,319		716,319
Fund Balances - Beginning		280,939		280,939		280,939		
Fund Balances - Ending	\$	280,939	\$	280,939	\$	997,258	\$	716,319

# Required Supplementary Information Budgetary Comparison Schedule Service Authority for Freeway Emergencies - Major Special Revenue Fund For the Year Ended June 30, 2023

	Original Final Budget Budget		;		Amounts Budgetary	Variance with Final Budget Positive (Negative)		
REVENUES								
Vehicle registration fees	\$	80,500	\$	80,500	\$	83,412	\$	2,912
Use of money		5,000		5,000		15,578		10,578
<b>Total Revenues</b>		85,500		85,500		98,990	-	13,490
EXPENDITURES  Current transportation								
Current transportation:		431,038		431,038		34,400		206 629
Planning and administration		431,036		431,036		34,400		396,638
Total Expenditures		431,038		431,038		34,400		396,638
<b>Net Change in Fund Balances</b>		(345,538)		(345,538)		64,590		410,128
Fund Balances - Beginning		1,085,368		1,085,368		1,085,368		
Fund Balances - Ending	\$	739,830	\$	739,830	\$	1,149,958	\$	410,128

Required Supplementary Information Notes to Budgetary Comparison Schedules For the Year Ended June 30, 2023

#### NOTE 1: BUDGETARY BASIS OF ACCOUNTING

Formal budgetary integration is employed as a management control device during the year. The Council presents a comparison of annual budget to actual results for all major special revenue funds. Budgets are adopted on a basis consistent with accounting principles generally accepted in the United States of America (GAAP).

The Council follows these procedures annually in establishing the budgetary data reflected in the financial statements:

- (1) The Executive Director submits to the Board of Directors a recommended draft budget for the fiscal year commencing the following July 1. The budget includes recommended expenditures and the means of financing them.
- (2) The Board of Directors reviews the recommended budget at regularly scheduled meetings, which are open to the public. The Board also conducts a public hearing on the recommended budget to obtain comments from interested persons.
- (3) Prior to July 1, the budget is adopted through the passage of a resolution.
- (4) The Board of Directors may amend the budget by motion during the fiscal year.

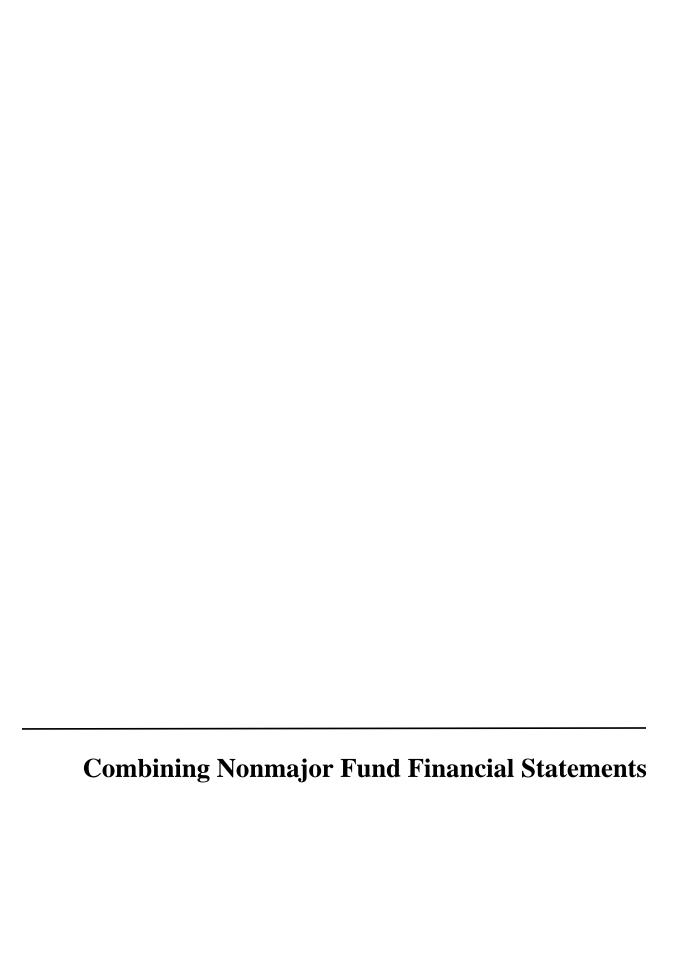
The Council does not use encumbrance accounting under which purchase orders, contracts, and other commitments for the expenditure of monies are recorded in order to reserve that portion of the applicable appropriation.

## NOTE 2: EXPENDITURES IN EXCESS OF APPROPRIATIONS

For the fiscal year ended June 30, 2023, the Council incurred expenditures in excess of appropriations as follows:

			Excess of
			Expenditures
			Over
	<u>Appropriations</u>	<b>Expenditures</b>	<u>Appropriations</u>
Administration	\$ 606.267	\$ 613.514	\$ 7.247





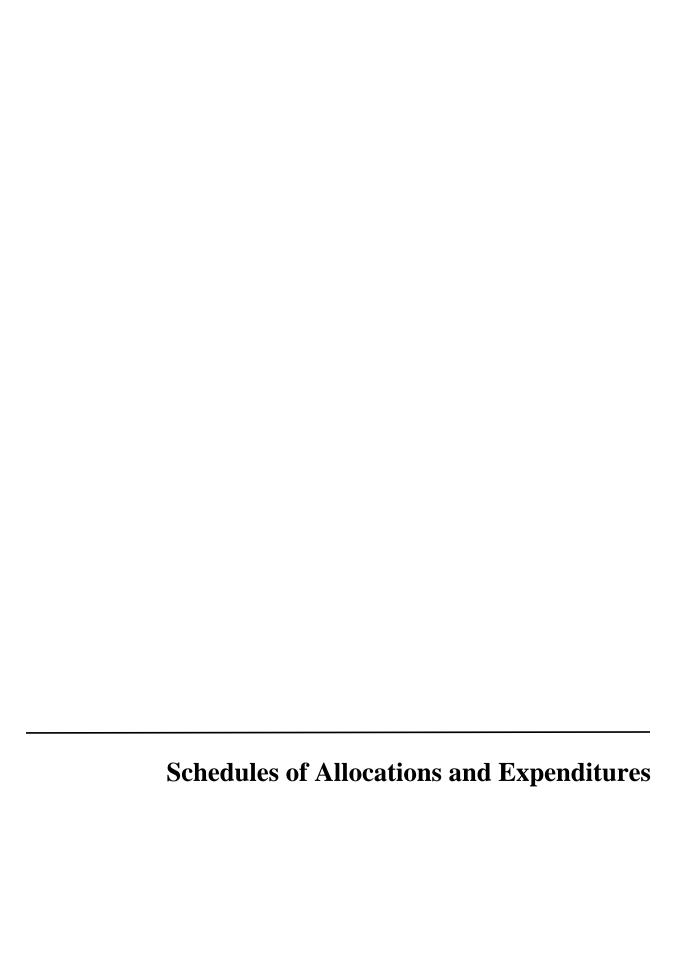


## Combining Balance Sheet Nonmajor Governmental Funds Special Revenue Funds June 30, 2023

	Local Transportation 2% Reserve			Transportation Enhancement Act		Totals	
ASSETS Cash and investments	\$	241,326	\$	7,262	\$	248,588	
Receivables: Interest				36		36	
Total Assets	\$	241,326	\$	7,298	\$	248,624	
LIABILITIES Accounts payable	\$		\$		\$		
Total Liabilities							
FUND BALANCES Restricted		241,326		7,298		248,624	
<b>Total Fund Balances</b>		241,326		7,298		248,624	
<b>Total Liabilities and Fund Balances</b>	\$	241,326	\$	7,298	\$	248,624	

## Combining Statement of Revenues, Expenditures and Changes in Fund Balances Nonmajor Governmental Funds Special Revenue Funds For the Year Ended June 30, 2023

	Local Transportation 2% Reserve			Transportation Enhancement Act		Totals
REVENUES						
Intergovernmental revenues:  Local Transportation fund allocation	\$	21,875	\$	_	\$	21,875
Use of money				102		102
<b>Total Revenues</b>		21,875		102		21,977
EXPENDITURES  Current transportation: Planning and administration		<u>-</u>				_
Total Expenditures						
Net Change in Fund Balances		21,875		102		21,977
Fund Balances - Beginning		219,451		7,196		226,647
Fund Balances - Ending	\$	241,326	\$	7,298	\$	248,624





## Schedule of Allocations and Expenditures Local Transportation Fund For the Year Ended June 30, 2023

		Beginning Allocations as Adjusted		Allocated		Expended		Rescinded		Ending Allocations as Adjusted	
Lake County/City Area Planning Council 99400(c)	\$	14,173	\$	82,632	\$	(82,632)	\$	_	\$	14,173	
99233.1	Ψ	´ -	Ψ	606,276	Ψ	(606,276)	Ψ	-	Ψ	-	
99233.3		6,930		21,875		(21,875)				6,930	
Total Lake County/City Area											
Planning Council		21,103		710,783		(710,783)				21,103	
Lake Transit Authority											
99260(a)		6,293		849,540		(849,540)		-		6,293	
99262	-	10,843	-							10,843	
<b>Total Lake Transit Authority</b>		17,136		849,540		(849,540)				17,136	
<b>Consolidated Transportation Service Agency</b>											
99233.7				54,687		(54,687)					
Total Consolidated Transportation Service Agency				54,687		(54,687)					
Totals	\$	38,239	\$	1,615,010	\$	(1,615,010)	\$		\$	38,239	

## Schedule of Allocations and Expenditures State Transit Assistance Fund For the Year Ended June 30, 2023

	All	ginning ocations Adjusted	Allocated Expended				Resci	nded	Ending Allocations as Adjusted	
Lake Transit Authority 99313.3	\$	86,172	\$	866,635	\$	(952,807)	\$		\$	
<b>Total Lake Transit Authority</b>	\$	86,172	\$	866,635	\$	(952,807)	\$		\$	





# **SMITH & NEWELL**

CERTIFIED PUBLIC ACCOUNTANTS

INDEPENDENT AUDITOR'S REPORT ON INTERNAL CONTROL OVER FINANCIAL REPORTING AND ON COMPLIANCE AND OTHER MATTERS BASED ON AN AUDIT OF FINANCIAL STATEMENTS PERFORMED IN ACCORDANCE WITH GOVERNMENT AUDITING STANDARDS AND THE RULES AND REGULATIONS OF THE TRANSPORTATION DEVELOPMENT ACT

To the Board of Directors Lake County/City Area Planning Council Lakeport, California

We have audited, in accordance with the auditing standards generally accepted in the United States of America and the standards applicable to financial audits contained in Government Auditing Standards issued by the Comptroller General of the United States and the applicable fiscal audit requirements of the Transportation Development Act including Public Utilities Code Section 99245 and the California Code of Regulations Title 21, Section 6662, the financial statements of the governmental activities, each major fund, and the aggregate remaining fund information of Lake County/City Area Planning Council (Council), as of and for the year ended June 30, 2023, and the related notes to the financial statements, which collectively comprise the Council's basic financial statements and have issued our report thereon dated June 20, 2024.

## Report on Internal Control Over Financial Reporting

In planning and performing our audit of the financial statements, we considered the Council's internal control over financial reporting (internal control) as a basis for designing audit procedures that are appropriate in the circumstances for the purpose of expressing our opinions on the financial statements, but not for the purpose of expressing an opinion on the effectiveness of the Council's internal control. Accordingly, we do not express an opinion on the effectiveness of the Council's internal control.

A deficiency in internal control exists when the design or operation of a control does not allow management or employees, in the normal course of performing their assigned functions, to prevent, or detect and correct, misstatements on a timely basis. A material weakness is a deficiency, or a combination of deficiencies, in internal control such that there is a reasonable possibility that a material misstatement of the Council's financial statements will not be prevented, or detected and corrected on a timely basis. A significant deficiency is a deficiency, or a combination of deficiencies, in internal control that is less severe than a material weakness, yet important enough to merit attention by those charged with governance.

Our consideration of internal control was for the limited purpose described in the first paragraph of this section and was not designed to identify all deficiencies in internal control that might be material weaknesses or significant deficiencies. Given these limitations, during our audit we did not identify any deficiencies in internal control that we consider to be material weaknesses. However, material weaknesses may exist that have not been identified.

To the Board of Directors Lake County/City Area Planning Council Lakeport, California

#### **Report on Compliance and Other Matters**

As part of obtaining reasonable assurance about whether the Council's financial statements are free from material misstatement, we performed tests of its compliance with certain provisions of laws, regulations, contracts, and grant agreements, noncompliance with which could have a direct and material effect on the financial statements. However, providing an opinion on compliance with those provisions was not an objective of our audit, and accordingly, we do not express such an opinion. The results of our tests disclosed no instances of noncompliance or other matters that are required to be reported under Government Auditing Standards.

Additionally, we performed tests to determine that allocations made and expenditures paid by the Council were made in accordance with the allocation instructions and resolutions of the Council and in conformance with the California Transportation Development Act. Specifically, we performed each of the specific tasks identified in the California Code of Regulations Title 21, Section 6666 that are applicable to the Commission and tests to determine that certain state funds were received and expended in accordance with applicable bond act and state accounting requirements. However, our objective was not to provide an opinion on overall compliance with such provisions. Accordingly, we do not express such an opinion. The results of our tests disclosed no instances of noncompliance that are required to be reported.

## **Purpose of this Report**

The purpose of this report is solely to describe the scope of our testing of internal control and compliance and the results of that testing, and not to provide an opinion on the effectiveness of the entity's internal control or on compliance. This report is an integral part of an audit performed in accordance with Government Auditing Standards in considering the entity's internal control and compliance. Accordingly, this communication is not suitable for any other purpose.

Smith & Newell CPAs Yuba City, California

Smeth ~ June

June 20, 2024